

RESERVE ANALYSIS REPORT

Sierra Verde
Surprise, Arizona
Version 001
July 2, 2018



ADVANCED RESERVE SOLUTIONS, INC.
2761 E. Bridgeport Parkway - Gilbert, Arizona 85295
kthompson@arsinc.com
Phone (480) 473-7643
www.arsinc.com

© 1997 - 2018
ADVANCED RESERVE SOLUTIONS, INC.
All Rights Reserved.

Sierra Verde

Table of Contents

	Page
Preface	i
Executive Summary	1
Distribution of Current Reserve Funds	2
Projections	5
Projection Charts	6
Annual Expenditure Detail	8
Component Detail	15
Index	84

Preface

This preface is intended to provide an introduction to the enclosed reserve analysis as well as detailed information regarding the reserve analysis report format, reserve fund goals/objectives and calculation methods. The following sections are included in this preface:

Introduction to Reserve Budgeting	page i
Understanding the Reserve Analysis	page i
Reserve Funding Goals / Objectives	page ii
Reserve Funding Calculation Methods	page ii
Reading the Reserve Analysis	page v
Glossary of Key Terms	page x
Limitations of Reserve Analysis	page xiii

◆ ◆ ◆ ◆ INTRODUCTION TO RESERVE BUDGETING ◆ ◆ ◆ ◆

The Board of Directors of an association has a fiduciary duty to maintain the community in a good state of repair. Individual unit property values are significantly impacted by the level of maintenance and upkeep provided by the association as well as the amount of the regular assessment charged to each owner.

A prudent plan must be implemented to address the issues of long-range maintenance, repair and replacement of the common areas. Additionally, the plan should recognize that the value of each unit is affected by the amount of the regular assessment charged to each unit.

There is a fine line between “not enough,” “just right” and “too much.” Each member of an association should contribute to the reserve fund for their proportionate amount of “depreciation” (or “use”) of the reserve components. Through time, if each owner contributes his “fair share” into the reserve fund for the depreciation of the reserve components, then the possibility of large increases in regular assessments or special assessments will be minimized.

An accurate reserve analysis and a “healthy” reserve fund are essential to protect and maintain the association's common areas and the property values of the individual unit owners. A comprehensive reserve analysis is one of the most significant elements of any association's long-range plan and provides the critical link between sound business judgment and good fiscal planning. The reserve analysis provides a “financial blueprint” for the future of an association.

◆ ◆ ◆ ◆ UNDERSTANDING THE RESERVE ANALYSIS ◆ ◆ ◆ ◆

In order for the reserve analysis to be useful, it must be understandable by a variety of individuals. Board members (from seasoned, experienced Board members to new Board members), property managers, accountants, attorneys and even homeowners may ultimately review the reserve analysis. The reserve analysis must be detailed enough to provide a comprehensive analysis, yet simple enough to enable less experienced individuals to understand the results.

There are four key bits of information that a comprehensive reserve analysis should provide: Budget, Percent Funded, Projections and Inventory. This information is described as follows:

Budget

Amount recommended to be transferred into the reserve account for the fiscal year for which the reserve analysis was prepared. In some cases, the reserve analysis may present two or more funding plans based on different goals/objectives. The Board should have a clear understanding of the differences among these funding goals/objectives prior to implementing one of them in the annual budget.

Percent Funded

Measure of the reserve fund “health” (expressed as a percentage) as of the beginning of the fiscal year for which the

Preface

reserve analysis was prepared. This figure is the ratio of the actual reserve fund on hand to the fully funded balance. A reserve fund that is “100% funded” means the association has accumulated the proportionately correct amount of money, to date, for the reserve components it maintains.

Projections

Indicate the “level of service” the association will provide the membership as well as a “road map” for the fiscal future of the association. The projections define the timetables for repairs and replacements, such as when the buildings will be painted or when the asphalt will be seal coated. The projections also show the financial plan for the association – when an underfunded association will “catch up” or how a properly funded association will remain fiscally “healthy.”

Inventory

Complete listing of the reserve components. Key bits of information are available for each reserve component, including placed-in-service date, useful life, remaining life, replacement year, quantity, current cost of replacement, future cost of replacement and analyst’s comments.

◆ ◆ ◆ ◆ RESERVE FUNDING GOALS / OBJECTIVES ◆ ◆ ◆ ◆

There are four reserve funding goals/objectives which may be used to develop a reserve funding plan that corresponds with the risk tolerance of the association: Full Funding, Baseline Funding, Threshold Funding and Statutory Funding. These goals/objectives are described as follows:

Full Funding

Describes the goal/objective to have reserves on hand equivalent to the value of the deterioration of each reserve component. The objective of this funding goal is to achieve and/or maintain a 100% percent funded reserve fund. The component calculation method or cash flow calculation method is typically used to develop a full funding plan.

Baseline Funding

Describes the goal/objective to have sufficient reserves on hand to never completely run out of money. The objective of this funding goal is to simply pay for all reserve expenses as they come due without regard to the association’s percent funded. The cash flow calculation method is typically used to develop a baseline funding plan.

Threshold Funding

Describes the goal/objective other than the 100% level (full funding) or just staying cash-positive (baseline funding). This threshold goal/objective may be a specific percent funded target or a cash balance target. Threshold funding is often a value chosen between full funding and baseline funding. The cash flow calculation method is typically used to develop a threshold funding plan.

Statutory Funding

Describes the pursuit of an objective as described or required by local laws or codes. The component calculation method or cash flow calculation method is typically used to develop a statutory funding plan.

◆ ◆ ◆ ◆ RESERVE FUNDING CALCULATION METHODS ◆ ◆ ◆ ◆

There are two funding methods which can be used to develop a reserve funding plan based on a reserve funding goal/objective: Component Calculation Method and Cash Flow Calculation Method. These calculation methods are described as follows:

Component Calculation Method

This calculation method develops a funding plan for each individual reserve component. The sum of the funding plan for each component equals the total funding plan for the association. This method is often referred to as the “straight line”

Preface

method and is widely believed to be the most conservative reserve funding method. This method structures a funding plan that enables the association to pay all reserve expenditures as they come due, enables the association to achieve the ideal level of reserves in time, and then enables the association to maintain the ideal level of reserves through time. The following is a detailed description of the component calculation method:

Step 1: Calculation of fully funded balance for each component

The fully funded balance is calculated for each component based on its age, useful life and current cost. The actual formula is as follows:

$$\text{Fully Funded Balance} = \frac{\text{Age}}{\text{Useful Life}} \times \text{Current Cost}$$

Step 2: Distribution of current reserve funds

The association's current reserve funds are assigned to (or distributed amongst) the reserve components based on each component's remaining life and fully funded balance as follows:

Pass 1: Components are organized in remaining life order, from least to greatest, and the current reserve funds are assigned to each component up to its fully funded balance, until reserves are exhausted.

Pass 2: If all components are assigned their fully funded balance and additional funds exist, they are assigned in a "second pass." Again, the components are organized in remaining life order, from least to greatest, and the remaining current reserve funds are assigned to each component up to its current cost, until reserves are exhausted.

Pass 3: If all components are assigned their current cost and additional funds exist, they are assigned in a "third pass." Components with a remaining life of zero years are assigned double their current cost.

Distributing, or assigning, the current reserve funds in this manner is the most efficient use of the funds on hand – it defers the make-up period of any underfunded reserves over the lives of the components with the largest remaining lives.

Step 3: Developing a funding plan

After step 2, all components have a "starting" balance. A calculation is made to determine what funding would be required to get from the starting balance to the future cost over the number of years remaining until replacement. The funding plan incorporates the annual contribution increase parameter to develop a "stair stepped" contribution.

For example, if an association needs to accumulate \$100,000 in ten years, \$10,000 could be contributed each year. Alternatively, the association could contribute \$8,723 in the first year and increase the contribution by 3% each year thereafter until the tenth year.

In most cases, this rate should match the inflation parameter. Matching the annual contribution increase parameter to the inflation parameter indicates, in theory, that member contributions should increase at the same rate as the cost of living (inflation parameter). Due to the "time value of money," this creates the most equitable distribution of member contributions through time.

Using an annual contribution increase parameter that is greater than the inflation parameter will reduce the burden to the current membership at the expense of the future membership. Using an annual contribution increase parameter that is less than the inflation parameter will increase the burden to the current membership to the benefit of the future membership. The following chart shows a comparison:

Preface

	<u>0% Increase</u>	<u>3% Increase</u>	<u>10% Increase</u>
Year 1	\$10,000.00	\$8,723.05	\$6,274.54
Year 2	\$10,000.00	\$8,984.74	\$6,901.99
Year 3	\$10,000.00	\$9,254.28	\$7,592.19
Year 4	\$10,000.00	\$9,531.91	\$8,351.41
Year 5	\$10,000.00	\$9,817.87	\$9,186.55
Year 6	\$10,000.00	\$10,112.41	\$10,105.21
Year 7	\$10,000.00	\$10,415.78	\$11,115.73
Year 8	\$10,000.00	\$10,728.25	\$12,227.30
Year 9	\$10,000.00	\$11,050.10	\$13,450.03
Year 10	\$10,000.00	\$11,381.60	\$14,795.04
TOTAL	\$100,000.00	\$100,000.00	\$100,000.00

This parameter is used to develop a funding plan only; it does not necessarily mean that the reserve contributions must be raised each year. There are far more significant factors that will contribute to a total reserve contribution increase or decrease from year to year than this parameter.

One of the major benefits of using this calculation method is that for any single component (or group of components), the accumulated balance and reserve funding can be precisely calculated. For example, using this calculation method, the reserve analysis can indicate the exact amount of current reserve funds “in the bank” for the roofs and the amount of money being funded towards the roofs each month. This information is displayed on the Management / Accounting Summary and Charts as well as elsewhere within the report.

Cash Flow Calculation Method

This calculation method develops a funding plan based on current reserve funds and projected expenditures during a specific timeframe (typically 30 years). This funding method structures a funding plan that enables the association to pay for all reserve expenditures as they come due, but is not necessarily concerned with the ideal level of reserves through time.

This calculation method tests reserve contributions against reserve expenditures through time to determine the minimum contribution necessary (baseline funding) or some other defined goal/objective (full funding, threshold funding or statutory funding). Unlike the component calculation method, this calculation method cannot precisely calculate the reserve funding for any single component (or group of components). In order to work-around this issue to provide this bookkeeping information, a formula has been applied to component method results to calculate a reasonable breakdown. This information is displayed on the Management / Accounting Summary and Charts as well as elsewhere within the report.

The **Directed Cash Flow Calculation Method** is our primary calculation method. It allows for several funding strategies to be manually tested until the optimal funding strategy accomplishing three goals is created:

Goal #1: Ensures that all scheduled reserve expenditures are covered by keeping the reserve cash balance above zero during the projected period (typically 30 years)

Goal #2: Uniformly distributes the costs of replacements over time to benefit both current & future members of the association by using consistent, incremental contribution increases

Goal #3: Provides for the lowest reserve funding recommendation as possible over time with the goal of approaching, reaching and/or maintaining a 100% fully funded reserve balance

These very important aspects of the **Directed Cash Flow Calculation Method** will greatly aid the board of directors during the annual budgeting process.

Preface

◆ ◆ ◆ ◆ READING THE RESERVE ANALYSIS ◆ ◆ ◆ ◆

In some cases, the reserve analysis may be a lengthy document of one hundred pages or more. A complete and thorough review of the reserve analysis is always a good idea. However, if time is limited, it is suggested that a thorough review of the summary pages be made. If a “red flag” is raised in this review, the reader should then check the detail information, of the component in question, for all relevant information. In this section, a description of most of the summary or report sections is provided along with comments regarding what to look for and how to use each section.

Executive Summary

Provides general information about the client, global parameters used in the calculation of the reserve analysis as well as the core results of the reserve analysis.

Client Information

Provides various client information including fiscal year for which the reserve analysis was prepared, number of units, phasing, etc.

Community Profile

Provides brief description of the community, as well as other “global” type comments.

Budget

Provides recommended funding for the fiscal year for which the reserve analysis was prepared. Indicates the reserve funding from the membership, anticipated interest contribution and the total contribution

Global Parameters

Displays the calculation parameters that were used to calculate the reserve analysis including inflation, annual contribution increase, investment rate, tax rate and contingency.

Sample Homeowners Association
Executive Summary
Component Calculation Method

Client Information:		Global Parameters:	
Account Number	00000	Inflation Rate	2.00%
Version Number	1	Annual Contribution Increase	2.00%
Analysis Date	3/18/2014	Investment Rate	1.00%
Fiscal Year	6/1/2014 to 5/31/2015	Taxes on Investment	30.00%
Number of Units	167	Contingency	3.00%
Phasing	8 of 8		

Community Profile:
This community consists of 167 attached units with private roadways, pool area and extensive landscaped areas. For budgeting purposes, unless otherwise indicated, we have used June 1995 as the average placed-in-service date for aging the original components in this community.
ARS site visits: March 1, 2014; January 2011; February 2009; April 2006; March 2005; March 2003; March 2002; April 2001 and March 2000

Adequacy of Reserves as of June 1, 2014:

Anticipated Reserve Balance	\$860,450.00
Fully Funded Reserve Balance	\$1,011,228.83
Percent Funded	85.08%

Recommended Funding for the 2014-2015 Fiscal Year:

	Annual	Monthly	Per Unit Per Month
Member Contribution	\$110,659	\$9,221.58	\$55.22
Interest Contribution	\$5,977	\$498.09	\$2.98
Total Contribution	\$116,636	\$9,719.66	\$58.20

3.18.2014(1) 1 ADVANCED RESERVE SOLUTIONS, INC.

Adequacy of Reserves

Displays the results of calculations with regard to the “health” of the reserve fund as of the beginning of the fiscal year for which the reserve analysis was prepared. Provides the anticipated reserve balance, fully funded reserve balance and the percent funded.

Preface

Calculation of Percent Funded

Summary displays all reserve components, shown here in “category” order. Provides the remaining life, useful life, current cost and the fully funded balance at the beginning of the fiscal year for which the reserve analysis was prepared.

Reserve Components

All components are displayed (shown here in “category” order).

Lifespans

Remaining life and useful life are displayed. And, these columns are conveniently sub totaled to show range.

**Sample Homeowners Association
Calculation of Percent Funded
Sorted by Category**

	Remaining Life	Useful Life	Current Cost	Fully Funded Balance
010 Streets				
Streets - Asphalt, Overlay / Major Rehab	8	27	\$101,867.50	\$71,564.91
Streets - Asphalt, Repair	0	4	\$3,621.75	\$3,621.75
Streets - Asphalt, Seal Coat	0	4	\$5,926.50	\$5,926.50
Streets - Concrete, Unfunded	n.a.	n.a.	\$0.00	\$0.00
Sub Total	0-8	4-27	\$111,245.75	\$81,113.16
020 Roads				
Roads - Tile				
Sub Total				
030 Painting				
Painting - Cabana Interior				
Painting - Red Curbs				
Painting - Stucco				
Painting - Woodwork & Trim				
Painting - Wrought Iron, Buildings				
Painting - Wrought Iron, Pool Area				
Sub Total				
040 Fencing				
Fencing - Wrought Iron, Pool Area				
Railing - Wrought Iron, Buildings				
Sub Total				
050 Lighting				
Lighting - Buildings				
Lighting - Grounds				
Sub Total				
060 Pool Area				
Cabana - Ceramic Tile				
Cabana - Doors				
Cabana - Plumbing Fixtures				
Cabana - Restroom Partitions				
Cabana - Water Heater				
Pool - Filter				
Pool - Heater				
Pool - Replaster & Tile Replace				
Pool Area - Barbecues				
Sub Total				
3.18.2014(1)				

**Sample Homeowners Association
Calculation of Percent Funded
Sorted by Category**

	Remaining Life	Useful Life	Current Cost	Fully Funded Balance
Pool Area - Ceramic Tile	2	21	\$8,501.63	\$7,773.38
Pool Area - Concrete Deck, Unfunded	n.a.	n.a.	\$0.00	\$0.00
Pool Area - Furniture (Refurbish)	0	12	\$9,255.00	\$9,255.00
Pool Area - Furniture (Replace)	6	25	\$17,315.00	\$13,159.40
Pool Area - Mastic	0	4	\$5,131.50	\$5,131.50
Spa - Filter	0	13	\$1,350.00	\$1,350.00
Spa - Heater	0	10	\$3,050.00	\$3,050.00
Spa - Replaster & Tile Replace	3	8	\$5,250.00	\$3,125.40
Sub Total	0-6	4-25	\$91,747.38	\$71,964.53
070 Decks				
Decks - Clean & Top Coat	2	5	\$30,480.00	\$18,288.00
Decks - Resurface	2	13	\$65,227.20	\$54,720.81
Sub Total	2	5-13	\$95,707.20	\$73,008.81
080 Misc (Buildings)				
Fire Extinguisher Cabinets	2	21	\$27,625.00	\$24,994.05
Utility Closet Doors	2	21	\$73,900.00	\$69,801.90
Sub Total	2	21	\$101,525.00	\$94,855.95
090 Misc (Grounds)				
Landscape - Irrigation Controllers	0	12	\$20,000.00	\$20,000.00
Landscape - Renovation, Unfunded	n.a.	n.a.	\$0.00	\$0.00
Mailboxes	2	21	\$37,200.00	\$33,657.14
Sub Total	0-2	12-21	\$66,200.00	\$62,657.14
100 Termite Control				
Termite Control	n.a.	n.a.	\$0.00	\$100,000.00
Sub Total	n.a.	n.a.	\$0.00	\$100,000.00
Contingency	n.a.	n.a.	n.a.	\$20,453.27
Total	0-11	2-30	\$1,091,533.70	\$1,011,228.83
Anticipated Reserve Balance				\$865,456.00
Percent Funded				85.58%
3.18.2014(1)				

Current Cost

Displays the current cost to replace or otherwise maintain each component. This column is conveniently sub totaled.

Fully Funded Balance

Displays the fully funded balance for each component. This column is conveniently sub totaled.

The total current cost to replace or otherwise maintain all components, total fully funded balance, anticipated reserve balance and percent funded are provided at the bottom of this summary. Also shown is the range of reserve component remaining lives and useful lives.

Preface

Management / Accounting Summary and Charts

Summary displays all reserve components, shown here in “category” order. Provides the assigned reserve funds at the beginning of the fiscal year for which the reserve analysis was prepared along with the monthly member contribution, interest contribution and total contribution for each component and category. Pie charts show graphically how the total reserve fund is distributed amongst the reserve component categories and how each category is funded on a monthly basis.

Balance at FYB
Shows the amount of reserve funds assigned to each reserve component. And, this column is conveniently sub totaled.

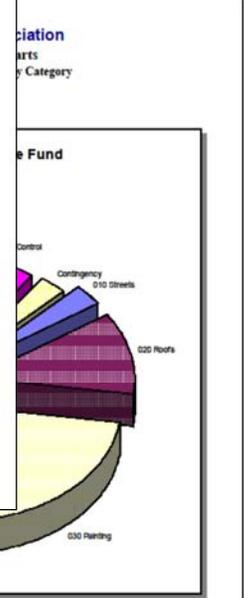
Sample Homeowners Association
Management / Accounting Summary
Component Calculation Method; Sorted by Category

	Balance at Fiscal Year Beginning	Monthly Member Contribution	Monthly Interest Contribution	Total Monthly Contribution
010 Streets				
Streets - Asphalt, Overlay / Major Rehab	\$17,837.90	\$949.09	\$13.37	\$963.07
Streets - Asphalt, Repair	\$3,821.75	\$78.20	\$0.25	\$78.45
Streets - Asphalt, Seal Coat	\$5,928.50	\$127.96	\$0.41	\$128.37
Streets - Concrete, Unfunded	\$0.00	\$0.00	\$0.00	\$0.00
Sub Total	\$27,586.15	\$1,155.84	\$14.04	\$1,169.88
020 Roofs				
Roofs - Tile				
Sub Total				
030 Painting				
Painting - Cabana Interior				
Painting - Red Curbs				
Painting - Stucco				
Painting - Woodwork & Trim				
Painting - Wrought Iron, Buildings				
Painting - Wrought Iron, Pool Area				
Sub Total				
040 Fencing				
Fencing - Wrought Iron, Pool Area				
Railing - Wrought Iron, Buildings				
Sub Total				
050 Lighting				
Lighting - Buildings				
Lighting - Grounds				
Sub Total				
060 Pool Area				
Cabana - Ceramic Tile				
Cabana - Doors				
Cabana - Plumbing Fixtures				
Cabana - Restroom Partitions				
Cabana - Water Heater				
Pool - Filter				
Sub Total				
070 Decks				
Decks - Clean & Top Coat	\$18,288.00	\$539.52	\$12.44	\$551.96
Decks - Resurfacing	\$94,720.81	\$306.93	\$33.65	\$340.58
Sub Total	\$73,008.81	\$1,046.45	\$46.09	\$1,092.54
080 Misc (Buildings)				
Fire Extinguisher Cabinets	\$24,994.05	\$139.11	\$15.07	\$154.19
Utility Closet Doors	\$95,881.90	\$372.15	\$40.32	\$412.47
Sub Total	\$91,855.95	\$511.26	\$55.40	\$566.66
090 Misc (Grounds)				
Landscape - Irrigation Controllers	\$20,000.00	\$219.48	\$0.71	\$220.19
Landscape - Renovation, Unfunded	\$0.00	\$0.00	\$0.00	\$0.00
Mailboxes	\$33,657.14	\$187.33	\$20.30	\$207.63
Sub Total	\$62,657.14	\$406.82	\$21.00	\$427.82
100 Termite Control				
Termite Control	\$100,000.00	\$0.00	\$58.52	\$58.52
Sub Total	\$100,000.00	\$0.00	\$58.52	\$58.52
Contingency	\$25,207.28	\$268.59	\$15.61	\$284.20
Total	\$865,450.00	\$9,221.58	\$498.09	\$9,719.66

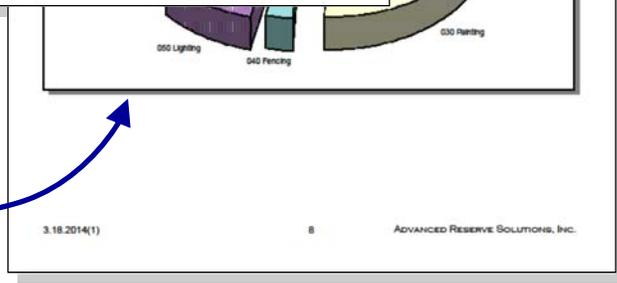
Monthly Funding
Displays the monthly funding for each component from the members and interest. Total monthly funding is also indicated. And, these columns are conveniently sub totaled.

Sample Homeowners Association
Management / Accounting Summary
Component Calculation Method; Sorted by Category

	Balance at Fiscal Year Beginning	Monthly Member Contribution	Monthly Interest Contribution	Total Monthly Contribution
Pool - Heater	\$3,250.00	\$24.00	\$0.08	\$24.08
Pool - Replaster & Tile Replace	\$7,070.58	\$146.76	\$4.61	\$151.37
Pool Area - Barbecues	\$1,010.00	\$26.98	\$0.69	\$30.67
Pool Area - Ceramic Tile	\$7,773.38	\$43.27	\$4.69	\$47.96
Pool Area - Concrete Deck, Unfunded	\$0.00	\$0.00	\$0.00	\$0.00
Pool Area - Furniture (Refurbish)	\$9,255.00	\$70.05	\$0.23	\$70.27
Pool Area - Furniture (Replace)	\$13,159.40	\$74.78	\$7.94	\$82.70
Pool Area - Mastic	\$5,131.50	\$110.79	\$0.36	\$111.15
Spa - Filter	\$1,350.00	\$12.11	\$0.04	\$12.15
Spa - Heater	\$2,200.00	\$27.36	\$0.09	\$27.44
Spa - Replaster & Tile Replace	\$3,128.40	\$54.12	\$2.04	\$56.15
Sub Total	\$71,964.53	\$716.19	\$30.10	\$748.28
070 Decks				
Decks - Clean & Top Coat	\$18,288.00	\$539.52	\$12.44	\$551.96
Decks - Resurfacing	\$94,720.81	\$306.93	\$33.65	\$340.58
Sub Total	\$73,008.81	\$1,046.45	\$46.09	\$1,092.54
080 Misc (Buildings)				
Fire Extinguisher Cabinets	\$24,994.05	\$139.11	\$15.07	\$154.19
Utility Closet Doors	\$95,881.90	\$372.15	\$40.32	\$412.47
Sub Total	\$91,855.95	\$511.26	\$55.40	\$566.66
090 Misc (Grounds)				
Landscape - Irrigation Controllers	\$20,000.00	\$219.48	\$0.71	\$220.19
Landscape - Renovation, Unfunded	\$0.00	\$0.00	\$0.00	\$0.00
Mailboxes	\$33,657.14	\$187.33	\$20.30	\$207.63
Sub Total	\$62,657.14	\$406.82	\$21.00	\$427.82
100 Termite Control				
Termite Control	\$100,000.00	\$0.00	\$58.52	\$58.52
Sub Total	\$100,000.00	\$0.00	\$58.52	\$58.52
Contingency	\$25,207.28	\$268.59	\$15.61	\$284.20
Total	\$865,450.00	\$9,221.58	\$498.09	\$9,719.66



Pie Charts
Show graphically how the reserve fund is distributed amongst the reserve components and how the components are funded.



Preface

Projections and Charts

Summary displays projections of beginning reserve balance, member contribution, interest contribution, expenditures and ending reserve balance for each year of the projection period (shown here for 30 years). The two columns on the right-hand side provide the fully funded ending balance and the percent funded for each year. Charts show the same information in an easy-to-understand graphic format.

**Sample Homeowners Association
Projections
Component Calculation Method**

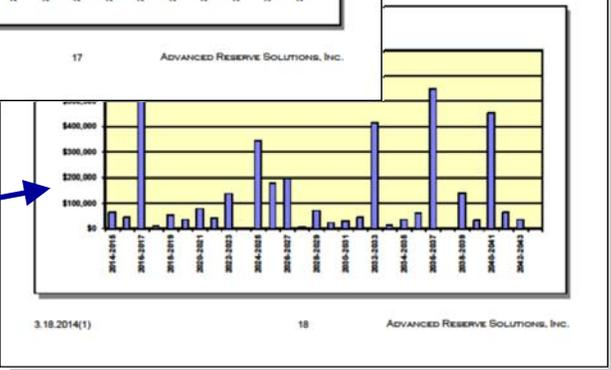
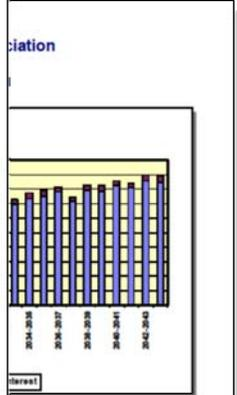
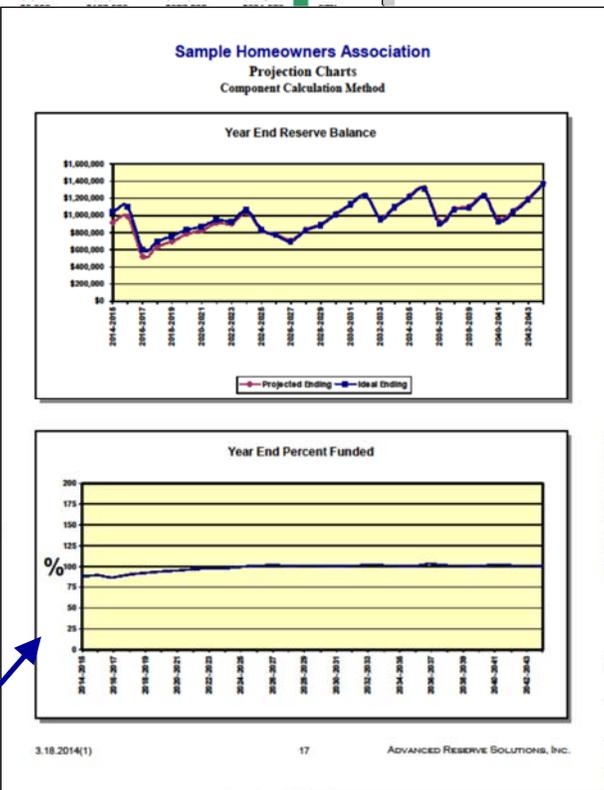
Fiscal Year	Beginning Balance	Member Contribution	Interest Contribution	Expenditures	Ending Balance	Fully Funded Ending Balance	Percent Funded
2014-2015	\$865,450	\$110,659	\$5,977	\$54,980	\$917,106	\$1,046,139	88%
2015-2016	\$917,106	\$111,857	\$6,482	\$45,317	\$990,127	\$1,104,098	90%
2016-2017	\$990,127	\$116,806	\$3,175	\$591,549	\$518,559	\$598,939	87%
2017-2018	\$518,559	\$115,807	\$3,900	\$7,715	\$630,610	\$698,915	90%
2018-2019	\$630,610	\$116,508	\$4,431	\$52,973	\$698,577	\$755,512	92%
2019-2020	\$698,577	\$116,723	\$5,037	\$34,701	\$785,578	\$834,243	94%
2020-2021	\$785,578	\$118,645	\$5,331	\$80,731	\$828,821	\$896,179	92%
2021-2022	\$828,821	\$121,028	\$5,925	\$40,530	\$915,241	\$949,147	96%
2022-2023	\$915,241	\$123,506					
2023-2024	\$907,080	\$125,898					
2024-2025	\$1,037,322	\$126,436					
2025-2026	\$825,894	\$127,755					
2026-2027	\$780,089	\$125,648					
2027-2028	\$713,358	\$119,373					
2028-2029	\$631,867	\$131,699					
2029-2030	\$696,194	\$131,038					
2030-2031	\$1,013,798	\$137,575					
2031-2032	\$1,130,018	\$141,510					
2032-2033	\$1,237,543	\$143,162					
2033-2034	\$973,366	\$138,561					
2034-2035	\$1,104,489	\$147,134					
2035-2036	\$1,222,996	\$149,242					
2036-2037	\$1,317,743	\$150,808					
2037-2038	\$926,826	\$142,178					
2038-2039	\$1,078,902	\$157,813					
2039-2040	\$1,102,377	\$157,111					
2040-2041	\$1,234,862	\$165,390					
2041-2042	\$952,363	\$161,588					
2042-2043	\$1,056,301	\$171,747					
2043-2044	\$1,200,105	\$169,299					

NOTE: In some cases, the projected Ending Balance Expenditures. This is a result of the provision of contingency is continually adjusted according to

3.18.2014(1)

Improved format makes the numbers as easy to read and understand as possible. The color-coded bar indicates the reserve fund status:

Green: Good
Yellow: Fair
Red: Poor



Charts
Show graphically the reserve funding plan through time.

Preface

Component Detail

Summary provides detailed information about each reserve component. These pages display all information about each reserve component as well as comments from site observations and historical information regarding replacement or other maintenance.

Lifespan Information

Displays placed-in-service date, useful life, remaining life and replacement year.

Cost Information

Displays quantity, unit cost, percentage of replacement, current cost and future cost.

Calculation Results

Displays assigned reserves and funding requirements.

Streets - Asphalt, Seal Coat

Category	010 Streets	Quantity	65,850 sq. ft.
Photo Date	January 2011	Unit Cost	\$0.090
		% of Replacement	100.00%
		Current Cost	\$5,926.50
		Future Cost	\$6,415.03
Placed In Service	11/09	Assigned Reserves at FYB	\$5,926.50
Useful Life	4	Monthly Member Contribution	\$127.96
Remaining Life	0	Monthly Interest Contribution	\$0.41
Replacement Year	2014-2015	Total Monthly Contribution	\$128.37

Painting - Woodwork & Trim

Category	030 Painting	Quantity	31,575 sq. ft.
Photo Date	January 2011	Unit Cost	\$0.620
		% of Replacement	100.00%
		Current Cost	\$20,949.00
		Future Cost	\$30,222.58
Placed In Service	06/12	Assigned Reserves at FYB	\$14,524.50
Useful Life	4	Monthly Member Contribution	\$634.91
Remaining Life	2	Monthly Interest Contribution	\$10.54
Replacement Year	2016-2017	Total Monthly Contribution	\$645.45

Pool - Replaster & Tile Replace

Category	060 Pool Area	Quantity	1 pool
Photo Date	January 2011	Unit Cost	\$15,075.000
		% of Replacement	100.00%
		Current Cost	\$15,075.00
		Future Cost	\$16,644.02
Placed In Service	01/10	Assigned Reserves at FYB	\$7,070.58
Useful Life	10	Monthly Member Contribution	\$146.70
Remaining Life	5	Monthly Interest Contribution	\$4.61
Replacement Year	2019-2020	Total Monthly Contribution	\$151.37

Comments

The association seal coated and restriped the streets for a total cost of \$5,926.50. The association seal coated and restriped the streets for a total cost of \$5,926.50. The association seal coated and restriped the streets for a total cost of \$5,926.50.

The current cost used for this component is adjusted for inflation where applicable.

Asphalt surfaces should be seal coated on...

The association painted the woodwork and between July and November 2000 for a total cost of \$20,949.00. The association painted the woodwork and between July and November 2000 for a total cost of \$20,949.00.

The current cost used for this component is adjusted for inflation where applicable.

For budgeting purposes, we have used the component.

The inventory for this component has been March 2000 site visit, we believe this inventory is accurate.

The pool and spa were replastered in March 2000 for a total cost of approximately \$6,700. The association washed the pool in June 2002 for a total cost of \$675. The association replastered the pool and spa (including replacement of the mastic directly adjacent to the pool and spa) in January 2010 for a total cost of \$15,000.

Photos

Optional inclusion of photos adds an additional layer of detail to the reserve analysis.

Comments

Useful information from site observations and historical expenses included here.

Photos

Optional inclusion of photos adds an additional layer of detail to the reserve analysis.

Preface

◆ ◆ ◆ ◆ GLOSSARY OF KEY TERMS ◆ ◆ ◆ ◆

Annual Contribution Increase Parameter

The rate used in the calculation of the funding plan. This rate is used on an annual compounding basis. This rate represents, in theory, the rate the association expects to increase contributions each year.

In most cases, this rate should match the inflation parameter. Matching the annual contribution increase parameter to the inflation parameter indicates, in theory, that member contributions should increase at the same rate as the cost of living (inflation parameter). Due to the “time value of money,” this creates the most equitable distribution of member contributions through time.

This parameter is used to develop a funding plan only; it does not necessarily mean that the reserve contributions must be raised each year. There are far more significant factors that will contribute to a total reserve contribution increase or decrease from year to year than this parameter. See the description of “reserve funding calculation methods” in this preface for more detail on this parameter.

Anticipated Reserve Balance (or Reserve Funds)

The amount of money, as of a certain point in time, held by the association to be used for the repair or replacement of reserve components. This figure is “anticipated” because it is calculated based on the most current financial information available as of the analysis date, which is almost always prior to the fiscal year beginning date for which the reserve analysis is prepared.

Assigned Funds (and “Fixed” Assigned Funds)

The amount of money, as of the fiscal year beginning date for which the reserve analysis is prepared, that a reserve component has been assigned.

The assigned funds are considered “fixed” when the normal calculation process is bypassed and a specific amount of money is assigned to a reserve component. For example, if the normal calculation process assigns \$10,000 to the roofs, but the association would like to show \$20,000 assigned to roofs, “fixed” funds of \$20,000 can be assigned.

Cash Flow Calculation Method

Reserve funding calculation method developed based on total annual expenditures. A more detailed description of the actual calculation process is included in the “reserve funding calculation methods” section of the preface.

Component Calculation Method

Reserve funding calculation method developed based on each individual component. A more detailed description of the actual calculation process is included in the “reserve funding calculation methods” section of the preface.

Contingency Parameter

The rate used as a built-in buffer in the calculation of the funding plan. This rate will assign a percentage of the reserve funds, as of the fiscal year beginning, as contingency funds and will also determine the level of funding toward the contingency each month.

Current Replacement Cost

The amount of money, as of the fiscal year beginning date for which the reserve analysis is prepared, that a reserve component is expected to cost to replace.

Fiscal Year

Indicates the budget year for the association for which the reserve analysis was prepared. The fiscal year beginning (FYB) is the first day of the budget year; the fiscal year end (FYE) is the last day of the budget year.

Fully Funded Reserve Balance (or Ideal Reserves)

The amount of money that should theoretically have accumulated in the reserve fund as of a certain point in time. Fully funded reserves are calculated for each reserve component based on the current replacement cost, age and useful life:

Preface

$$\text{Fully Funded Reserves} = \frac{\text{Age}}{\text{Useful Life}} \times \text{Current Replacement Cost}$$

The fully funded reserve balance is the sum of the fully funded reserves for each reserve component.

An association that has accumulated the fully funded reserve balance does not have all of the funds necessary to replace all of its reserve components immediately; it has the proportionately appropriate reserve funds for the reserve components it maintains, based on each component's current replacement cost, age and useful life.

Future Replacement Cost

The amount of money, as of the fiscal year during which replacement of a reserve component is scheduled, that a reserve component is expected to cost to replace. This cost is calculated using the current replacement cost compounded annually by the inflation parameter.

Global Parameters

The financial parameters used to calculate the reserve analysis. See also "inflation parameter," "annual contribution increase parameter," "investment rate parameter" and "taxes on investments parameter."

Inflation Parameter

The rate used in the calculation of future costs for reserve components. This rate is used on an annual compounding basis. This rate represents the rate the association expects the cost of goods and services relating to their reserve components to increase each year.

Interest Contribution

The amount of money contributed to the reserve fund by the interest earned on the reserve fund and member contributions.

Investment Rate Parameter

The gross rate used in the calculation of interest contribution (interest earned) from the reserve balance and member contributions. This rate (net of the taxes on investments parameter) is used on a monthly compounding basis. This parameter represents the weighted average interest rate the association expects to earn on their reserve fund investments.

Membership Contribution

The amount of money contributed to the reserve fund by the association's membership.

Monthly Contribution (and "Fixed" Monthly Contribution)

The amount of money, for the fiscal year which the reserve analysis is prepared, that a reserve component will be funded.

The monthly contribution is considered "fixed" when the normal calculation process is bypassed and a specific amount of money is funded to a reserve component. For example, if the normal calculation process funds \$1,000 to the roofs each month, but the association would like to show \$500 funded to roofs each month, a "fixed" contribution of \$500 can be assigned.

Number of Units (or other assessment basis)

Indicates the number of units for which the reserve analysis was prepared. In "phased" developments (see phasing), this number represents the number of units, and corresponding common area components, that existed as of a certain point in time.

For some associations, assessments and reserve contributions are based on a unit of measure other than the number of units. Examples include time-interval weeks for timeshare resorts or lot acreage for commercial/industrial developments.

Preface

One-Time Replacement

Used for components that will be budgeted for only once.

Percent Funded

A measure, expressed as a percentage, of the association's reserve fund "health" as of a certain point in time. This number is the ratio of the anticipated reserve fund balance to the fully funded reserve balance:

$$\text{Percent Funded} = \frac{\text{Anticipated Reserve Fund Balance}}{\text{Fully Funded Reserve Balance}}$$

An association that is 100% funded does not have all of the reserve funds necessary to replace all of its reserve components immediately; it has the proportionately appropriate reserve funds for the reserve components it maintains, based on each component's current replacement cost, age and useful life.

Percentage of Replacement

The percentage of the reserve component that is expected to be replaced.

For most reserve components, this percentage should be 100%. In some cases, this percentage may be more or less than 100%. For example, fencing which is shared with a neighboring community may be set at 50%.

Phasing

Indicates the number of phases for which the reserve analysis was prepared and the total number of phases expected at build-out (i.e. Phase 4 of 7). In phased developments, the first number represents the number of phases, and corresponding common area components, that existed as of a certain point in time. The second number represents the number of phases that are expected to exist at build-out.

Placed-In-Service Date

The date (month and year) that the reserve component was originally put into service or last replaced.

Remaining Life

The length of time, in years, until a reserve component is scheduled to be replaced.

Remaining Life Adjustment

The length of time, in years, that a reserve component is expected to last in excess (or deficiency) of its useful life for the current cycle of replacement.

If the current cycle of replacement for a reserve component is expected to be greater than or less than the "normal" life expectancy, the reserve component's life should be adjusted using a remaining life adjustment.

For example, if wood trim is painted normally on a 4 year cycle, the useful life should be 4 years. However, when it comes time to paint the wood trim and it is determined that it can be deferred for an additional year, the useful life should remain at 4 years and a remaining life adjustment of +1 year should be used.

Replacement Year

The fiscal year that a reserve component is scheduled to be replaced.

Reserve Components

Line items included in the reserve analysis.

Taxes on Investments Parameter

The rate used to offset the investment rate parameter in the calculation of the interest contribution. This parameter represents the marginal tax rate the association expects to pay on interest earned by the reserve funds and member contributions.

Preface

Total Contribution

The sum of the membership contribution and interest contribution.

Useful Life

The length of time, in years, that a reserve component is expected to last each time it is replaced. See also “remaining life adjustment.”

◆ ◆ ◆ ◆ LIMITATIONS OF RESERVE ANALYSIS ◆ ◆ ◆ ◆

This reserve analysis is intended as a tool for the association’s Board of Directors to be used in evaluating the association’s current physical and financial condition with regard to reserve components. The results of this reserve analysis represent the independent opinion of the preparer. There is no implied warranty or guarantee of this work product.

For the purposes of this reserve analysis, it has been assumed that all components have been installed properly, no construction defects exist and all components are operational. Additionally, it has been assumed that all components will be maintained properly in the future.

The representations set forth in this reserve analysis are based on the best information and estimates of the preparer as of the date of this analysis. These estimates are subject to change. This reserve analysis includes estimates of replacement costs and life expectancies as well as assumptions regarding future events. Some estimates are projections of future events based on information currently available and are not necessarily indicative of the actual future outcome. The longer the time period between the estimate and the estimated event, the more likely the possibility of error and/or discrepancy. For example, some assumptions inevitably will not materialize and unanticipated events and circumstances may occur subsequent to the preparation of this reserve analysis. Therefore, the actual replacement costs and remaining lives may vary from this reserve analysis and the variation may be significant. Additionally, inflation and other economic events may impact this reserve analysis, particularly over an extended period of time and those events could have a significant and negative impact on the accuracy of this reserve analysis and, further, the funds available to meet the association’s obligation for repair, replacement or other maintenance of major components during their estimated useful life. Furthermore, the occurrence of vandalism, severe weather conditions, earthquakes, floods, acts of nature or other unforeseen events cannot be predicted and/or accounted for and are excluded when assessing life expectancy, repair and/or replacement costs of the components.

Sierra Verde
Distribution of Current Reserve Funds
Sorted by Remaining Life

	Remaining Life	Fully Funded Balance	Assigned Reserves
Grounds: Irrigation Controllers (Parcel 2)	0	\$600.00	\$600.00
Grounds: Irrigation Controllers (Parcel 4)	0	\$2,700.00	\$2,700.00
Grounds: Monument Lights (P4), Batteries	0	\$1,325.00	\$1,325.00
Playground #1 - Tot Turf	0	\$14,917.50	\$14,917.50
Playground #4 - SolarKing Lights, Battery	0	\$275.00	\$275.00
Playground #5 - SolarKing Lights, Battery	0	\$275.00	\$275.00
Grounds: Granite Replenishment (Year 1)	1	\$62,640.00	\$62,640.00
Playground #3 - SolarKing Lights, Battery	1	\$180.71	\$180.71
Grounds: Granite Replenishment (Year 2)	2	\$51,702.86	\$51,702.86
Paint - Walls, Fencing & Railings	2	\$47,666.67	\$47,666.67
Playground #4 - Wood Replenish & Rototill	2	\$1,857.14	\$1,857.14
Playground #5 - Wood Replenish & Rototill	2	\$685.71	\$685.71
Grounds: Granite Replenishment (Year 3)	3	\$50,460.00	\$50,460.00
Paint - Pergola Structures (Parcel 4, PG #4 & #5)	3	\$1,200.00	\$1,200.00
Grounds: Granite Replenishment (Year 4)	4	\$30,253.33	\$30,253.33
Grounds: Irrigation Pump Station (VFD)	4	\$584.21	\$584.21
Playground #1 - Sand Replenish & Rototill	4	\$418.46	\$418.46
Playground #2 - Sand Replenish & Rototill	4	\$340.00	\$340.00
Playground #3 - Sand Replenish & Rototill	4	\$340.00	\$340.00
Grounds: Granite Replenishment (Year 5)	5	\$35,856.00	\$35,856.00
Grounds: Granite Replenishment (Year 6)	6	\$32,596.36	\$0.00
Grounds: Irrigation Pump Station (Equipment)	6	\$21,000.00	\$0.00
Grounds: Mailboxes, Pedestal Sets (Parcel 1)	6	\$9,380.00	\$9,380.00
Grounds: Mailboxes, Pedestal Sets (Parcel 2)	6	\$8,242.50	\$8,242.50
Grounds: Mailboxes, Pedestal Sets (Parcel 3)	6	\$13,370.00	\$0.00
Grounds: Mailboxes, Pedestal Sets (Parcel 4)	6	\$11,305.00	\$5,548.90
Grounds: Mailboxes, Pedestal Sets (Parcel 9)	6	\$9,310.00	\$9,310.00
Grounds: Park Equipment, Benches (Parcel 9)	6	\$1,400.00	\$1,400.00
Playground #1 - BB Backboards & Rims	6	\$1,120.00	\$1,120.00
Playground #1 - Park Equipment	6	\$5,600.00	\$5,600.00
Playground #2 - Park Equipment	6	\$5,600.00	\$5,600.00
Playground #3 - Park Equipment	6	\$5,075.00	\$5,075.00
Playground #3 - Ramada Roof (Replace)	6	\$3,990.00	\$3,990.00
Playground #4 - Park Equipment	6	\$1,400.00	\$1,400.00
Playground #5 - Park Equipment	6	\$1,400.00	\$1,400.00
Stand-Alone Ramada - Park Equipment	6	\$3,500.00	\$3,500.00

Sierra Verde
Distribution of Current Reserve Funds
Sorted by Remaining Life

	Remaining Life	Fully Funded Balance	Assigned Reserves
Stand-Alone Ramada - Ramada Roof (Replace)	6	\$2,625.00	\$2,625.00
Grounds: Mailboxes, Pedestal Sets (Parcel 2)	9	\$780.77	\$0.00
Grounds: Irrigation Controllers (Parcel 1)	11	\$83.33	\$0.00
Grounds: Irrigation Controllers (Parcel 2)	11	\$83.33	\$0.00
Grounds: Irrigation Controllers (Parcel 3)	11	\$83.33	\$0.00
Grounds: Irrigation Controllers (Parcel 4)	11	\$141.67	\$0.00
Grounds: Irrigation Controllers (Parcel 9)	11	\$83.33	\$0.00
Grounds: Monument Lights (P4), Controllers	11	\$71.10	\$0.00
Grounds: Monument Lights (P4), Fixtures	11	\$194.34	\$0.00
Playground #1 - Playstructure	11	\$28,000.00	\$0.00
Playground #2 - Playstructure	11	\$28,000.00	\$0.00
Playground #2 - Tot Turf	11	\$9,853.20	\$0.00
Playground #3 - Playstructure	11	\$28,000.00	\$0.00
Playground #3 - Tot Turf	11	\$11,226.60	\$0.00
Playground #4 - Playstructure	11	\$22,400.00	\$0.00
Playground #5 - Playstructure	11	\$11,200.00	\$0.00
Playground #4 - SolarKing Lights, Controller	12	\$24.27	\$0.00
Playground #4 - SolarKing Lights, Light Bricks	12	\$110.89	\$0.00
Playground #5 - SolarKing Lights, Controller	12	\$24.27	\$0.00
Playground #5 - SolarKing Lights, Light Bricks	12	\$110.89	\$0.00
Playground #3 - SolarKing Lights, Controller	13	\$17.60	\$0.00
Playground #3 - SolarKing Lights, Light Bricks	13	\$80.44	\$0.00
Fencing - Wrought Iron (Replace)	16	\$46,666.67	\$0.00
Playground #1 - Light Fixtures (Box Style)	16	\$4,200.00	\$0.00
Playground #2 - Light Fixtures (Box Style)	16	\$1,120.00	\$0.00
Walls - Block, Repairs	16	\$24,196.20	\$0.00
Playground #1 - Ramada Roof (Replace)	19	\$146.15	\$0.00
Playground #2 - Ramada Roof (Replace)	19	\$146.15	\$0.00
Fencing - Steel Split Rail, Unfunded	n.a.	\$0.00	\$0.00
Grounds: Concrete Components (Unfunded)	n.a.	\$0.00	\$0.00
Grounds: Drywells, Maintenance (Unfunded)	n.a.	\$0.00	\$0.00
Grounds: Irrigation System (Unfunded)	n.a.	\$0.00	\$0.00
Grounds: Monument Signs, Letters (Unfunded)	n.a.	\$0.00	\$0.00

Sierra Verde
Distribution of Current Reserve Funds
Sorted by Remaining Life

	Remaining Life	Fully Funded Balance	Assigned Reserves
Contingency	n.a.	\$0.00	\$0.00
Total	0-19	\$658,236.00	\$368,469.00
Percent Funded			55.98%

Sierra Verde

Projections

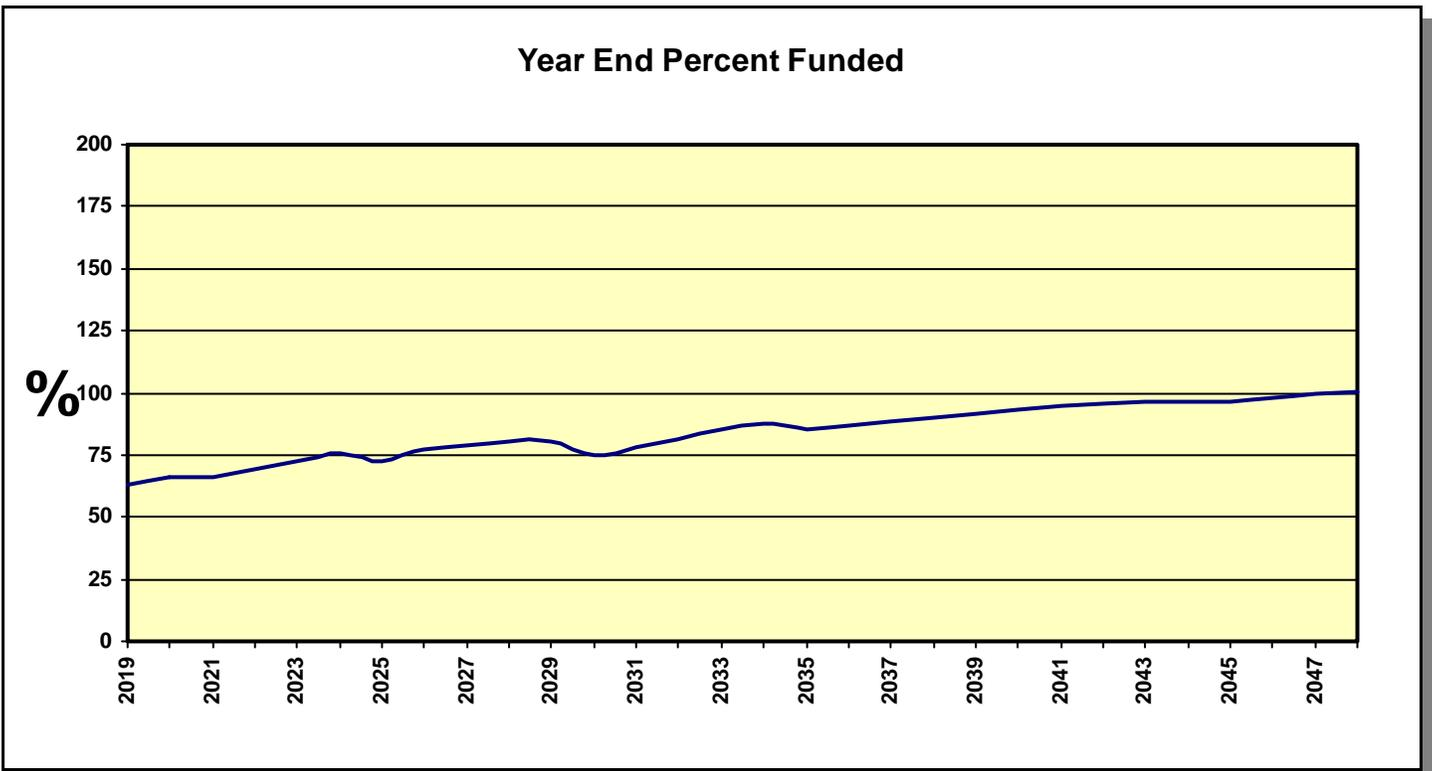
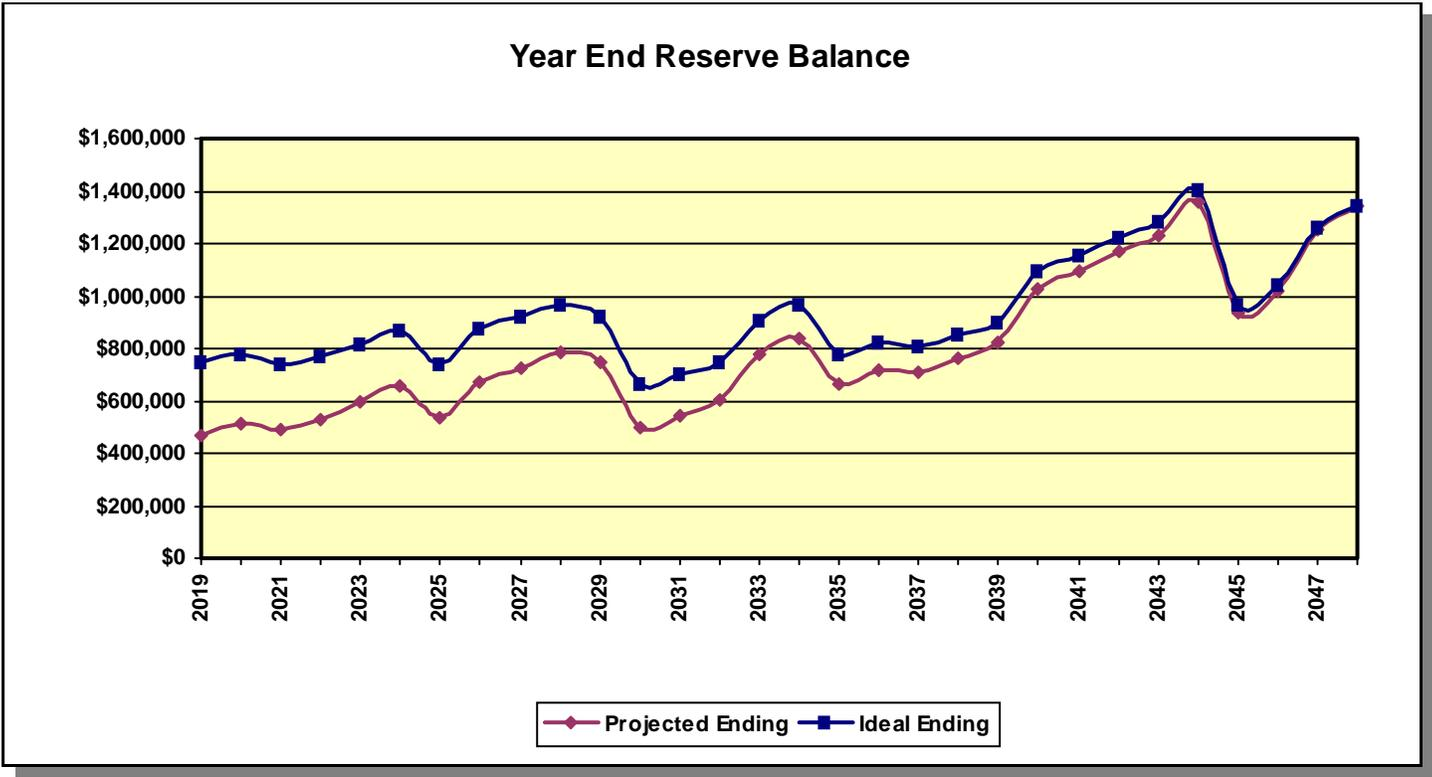
Directed Cash Flow Calculation Method

Fiscal Year	Beginning Balance	Member Contribution	Interest Contribution	Expenditures	Ending Balance	Fully Funded Ending Balance	Percent Funded
2019	\$368,469	\$116,465	\$4,197	\$20,093	\$469,039	\$747,468	63%
2020	\$469,039	\$119,493	\$4,664	\$77,405	\$515,791	\$780,741	66%
2021	\$515,791	\$122,600	\$4,416	\$149,305	\$493,501	\$742,881	66%
2022	\$493,501	\$125,788	\$4,792	\$92,464	\$531,617	\$766,424	69%
2023	\$531,617	\$129,058	\$5,447	\$69,403	\$596,719	\$818,652	73%
2024	\$596,719	\$132,413	\$6,017	\$81,532	\$653,617	\$866,069	75%
2025	\$653,617	\$135,856	\$4,766	\$259,677	\$534,563	\$739,256	72%
2026	\$534,563	\$139,389	\$6,193	\$5,655	\$674,489	\$872,817	77%
2027	\$674,489	\$143,013	\$6,729	\$95,986	\$728,245	\$920,294	79%
2028	\$728,245	\$146,731	\$7,266	\$100,045	\$782,197	\$968,043	81%
2029	\$782,197	\$150,546	\$6,864	\$194,167	\$745,440	\$923,753	81%
2030	\$745,440	\$154,460	\$4,247	\$409,699	\$494,448	\$661,057	75%
2031	\$494,448	\$158,476	\$4,746	\$112,753	\$544,917	\$699,668	78%
2032	\$544,917	\$162,596	\$5,366	\$105,754	\$607,126	\$750,029	81%
2033	\$607,126	\$166,824	\$7,086	\$5,300	\$775,736	\$908,422	85%
2034	\$775,736	\$171,161	\$7,741	\$113,225	\$841,413	\$963,955	87%
2035	\$841,413	\$175,612	\$5,849	\$362,047	\$660,827	\$774,838	85%
2036	\$660,827	\$180,178	\$6,390	\$131,787	\$715,607	\$821,140	87%
2037	\$715,607	\$184,862	\$6,299	\$197,348	\$709,421	\$805,577	88%
2038	\$709,421	\$189,669	\$6,838	\$141,825	\$764,102	\$850,855	90%
2039	\$764,102	\$194,600	\$7,402	\$144,748	\$821,356	\$898,728	91%
2040	\$821,356	\$199,660	\$9,504	\$3,214	\$1,027,305	\$1,097,589	94%
2041	\$1,027,305	\$204,851	\$10,169	\$147,911	\$1,094,413	\$1,157,811	95%
2042	\$1,094,413	\$210,177	\$10,912	\$146,327	\$1,169,175	\$1,225,993	95%
2043	\$1,169,175	\$215,641	\$11,515	\$165,920	\$1,230,411	\$1,280,739	96%
2044	\$1,230,411	\$221,248	\$12,829	\$103,972	\$1,360,516	\$1,405,488	97%
2045	\$1,360,516	\$227,000	\$8,404	\$660,168	\$935,752	\$967,974	97%
2046	\$935,752	\$232,903	\$9,229	\$159,107	\$1,018,777	\$1,038,459	98%
2047	\$1,018,777	\$238,958	\$11,612	\$16,902	\$1,252,444	\$1,262,101	99%
2048	\$1,252,444	\$245,171	\$12,493	\$169,078	\$1,341,030	\$1,340,989	100%

Sierra Verde

Projection Charts

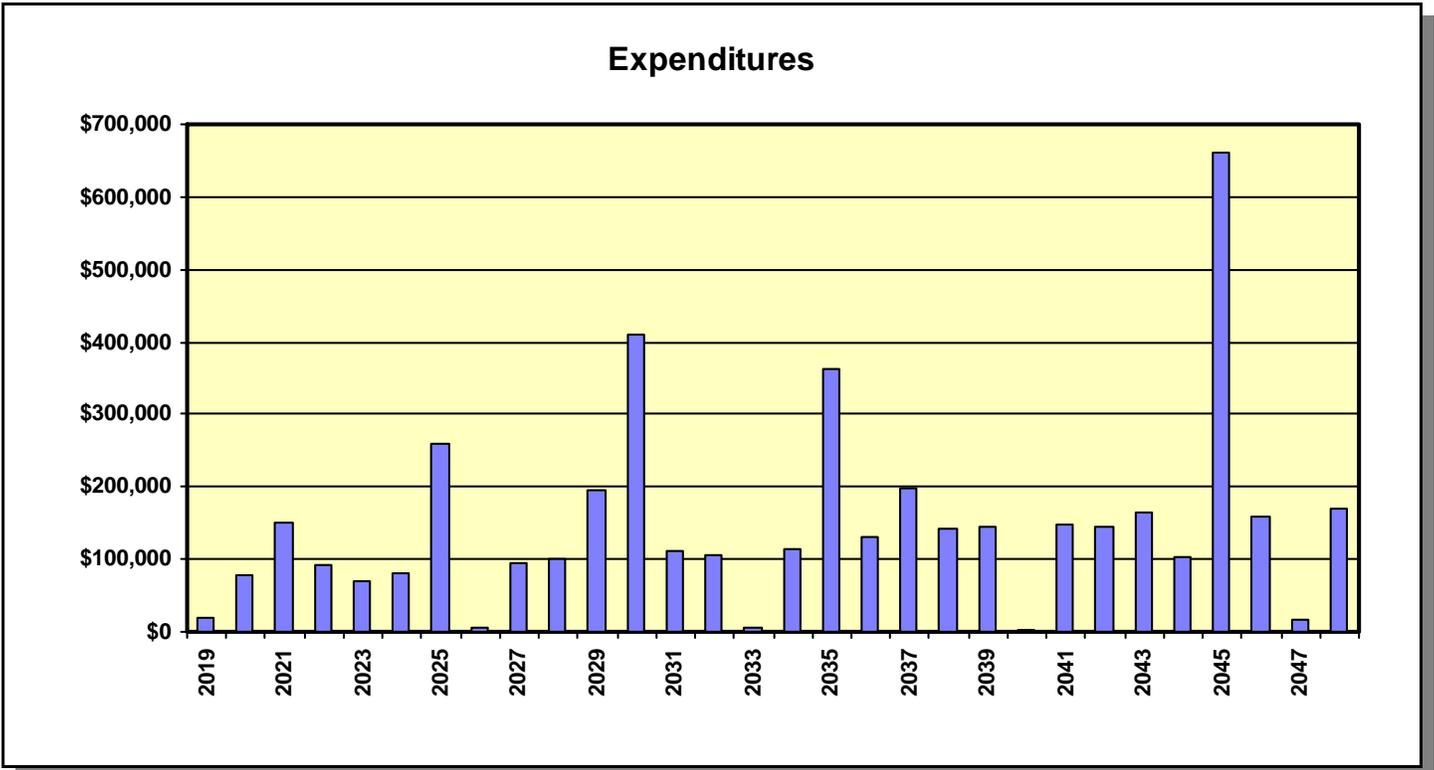
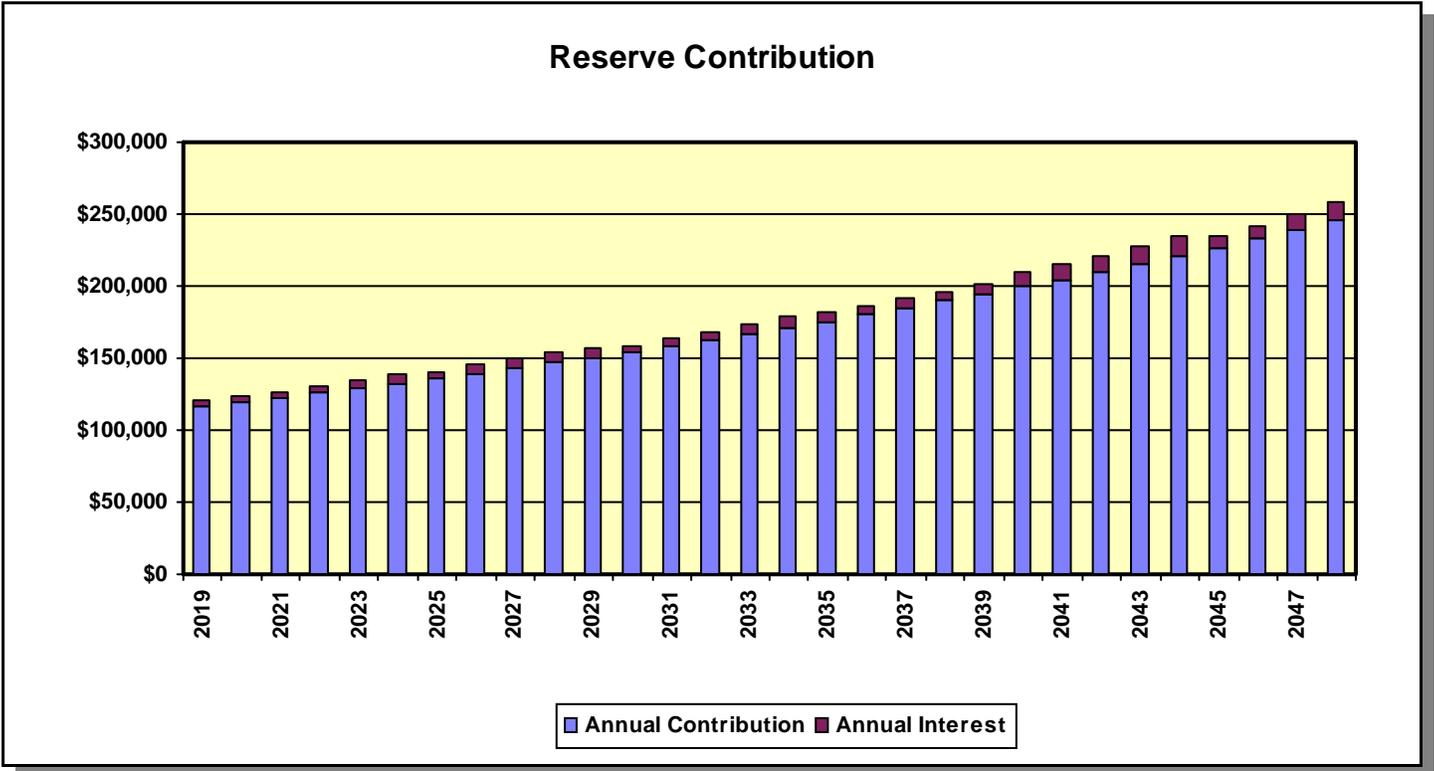
Directed Cash Flow Calculation Method



Sierra Verde

Projection Charts

Directed Cash Flow Calculation Method



Sierra Verde
Annual Expenditure Detail
Sorted by Description

2019 Fiscal Year

Grounds: Irrigation Controllers (Parcel 2)	\$600.00
Grounds: Irrigation Controllers (Parcel 4)	\$2,700.00
Grounds: Monument Lights (P4), Batteries	\$1,325.00
Playground #1 - Tot Turf	\$14,917.50
Playground #4 - SolarKing Lights, Battery	\$275.00
Playground #5 - SolarKing Lights, Battery	\$275.00

Sub Total	\$20,092.50
------------------	--------------------

2020 Fiscal Year

Grounds: Granite Replenishment (Year 1)	\$77,122.37
Playground #3 - SolarKing Lights, Battery	\$282.15

Sub Total	\$77,404.52
------------------	--------------------

2021 Fiscal Year

Grounds: Granite Replenishment (Year 2)	\$76,196.90
Paint - Walls, Fencing & Railings	\$68,423.94
Playground #4 - Wood Replenish & Rototill	\$3,421.20
Playground #5 - Wood Replenish & Rototill	\$1,263.21

Sub Total	\$149,305.25
------------------	---------------------

2022 Fiscal Year

Grounds: Granite Replenishment (Year 3)	\$87,198.56
Grounds: Monument Lights (P4), Batteries	\$1,431.06
Paint - Pergola Structures (Parcel 4, PG #4 & #5)	\$3,240.14
Playground #4 - SolarKing Lights, Battery	\$297.01
Playground #5 - SolarKing Lights, Battery	\$297.01

Sub Total	\$92,463.78
------------------	--------------------

2023 Fiscal Year

Grounds: Granite Replenishment (Year 4)	\$60,344.15
Grounds: Irrigation Pump Station (VFD)	\$4,100.07
Playground #1 - Sand Replenish & Rototill	\$1,773.00
Playground #2 - Sand Replenish & Rototill	\$1,440.56
Playground #3 - Sand Replenish & Rototill	\$1,440.56
Playground #3 - SolarKing Lights, Battery	\$304.73

Sub Total	\$69,403.09
------------------	--------------------

2024 Fiscal Year

Grounds: Granite Replenishment (Year 5)	\$81,532.10
---	-------------

Sierra Verde
Annual Expenditure Detail
Sorted by Description

Sub Total	\$81,532.10
 2025 Fiscal Year	
Grounds: Granite Replenishment (Year 6)	\$83,651.94
Grounds: Irrigation Pump Station (Equipment)	\$34,994.95
Grounds: Mailboxes, Pedestal Sets (Parcel 1)	\$15,631.08
Grounds: Mailboxes, Pedestal Sets (Parcel 2)	\$13,735.52
Grounds: Mailboxes, Pedestal Sets (Parcel 3)	\$22,280.12
Grounds: Mailboxes, Pedestal Sets (Parcel 4)	\$18,838.95
Grounds: Mailboxes, Pedestal Sets (Parcel 9)	\$15,514.43
Grounds: Monument Lights (P4), Batteries	\$1,545.61
Grounds: Park Equipment, Benches (Parcel 9)	\$2,333.00
Playground #1 - BB Backboards & Rims	\$1,866.40
Playground #1 - Park Equipment	\$9,331.99
Playground #2 - Park Equipment	\$9,331.99
Playground #3 - Park Equipment	\$8,457.11
Playground #3 - Ramada Roof (Replace)	\$6,649.04
Playground #4 - Park Equipment	\$2,333.00
Playground #4 - SolarKing Lights, Battery	\$320.79
Playground #5 - Park Equipment	\$2,333.00
Playground #5 - SolarKing Lights, Battery	\$320.79
Stand-Alone Ramada - Park Equipment	\$5,832.49
Stand-Alone Ramada - Ramada Roof (Replace)	\$4,374.37
Sub Total	\$259,676.55
 2026 Fiscal Year	
Playground #3 - SolarKing Lights, Battery	\$329.13
Playground #4 - Wood Replenish & Rototill	\$3,889.69
Playground #5 - Wood Replenish & Rototill	\$1,436.19
Sub Total	\$5,655.01
 2027 Fiscal Year	
Grounds: Granite Replenishment (Year 1)	\$92,302.16
Paint - Pergola Structures (Parcel 4, PG #4 & #5)	\$3,683.83
Sub Total	\$95,986.00
 2028 Fiscal Year	
Grounds: Granite Replenishment (Year 2)	\$91,194.54
Grounds: Irrigation Pump Station (VFD)	\$4,661.52
Grounds: Mailboxes, Pedestal Sets (Parcel 2)	\$1,826.81

Sierra Verde
Annual Expenditure Detail
Sorted by Description

Grounds: Monument Lights (P4), Batteries	\$1,669.33
Playground #4 - SolarKing Lights, Battery	\$346.46
Playground #5 - SolarKing Lights, Battery	\$346.46
Sub Total	\$100,045.14
2029 Fiscal Year	
Grounds: Granite Replenishment (Year 3)	\$104,361.63
Paint - Walls, Fencing & Railings	\$84,020.83
Playground #1 - Sand Replenish & Rototill	\$2,068.21
Playground #2 - Sand Replenish & Rototill	\$1,680.42
Playground #3 - Sand Replenish & Rototill	\$1,680.42
Playground #3 - SolarKing Lights, Battery	\$355.47
Sub Total	\$194,166.97
2030 Fiscal Year	
Grounds: Granite Replenishment (Year 4)	\$72,221.53
Grounds: Irrigation Controllers (Parcel 1)	\$1,326.24
Grounds: Irrigation Controllers (Parcel 2)	\$1,326.24
Grounds: Irrigation Controllers (Parcel 3)	\$1,326.24
Grounds: Irrigation Controllers (Parcel 4)	\$2,254.60
Grounds: Irrigation Controllers (Parcel 9)	\$1,326.24
Grounds: Monument Lights (P4), Controllers	\$397.87
Grounds: Monument Lights (P4), Fixtures	\$1,087.51
Playground #1 - Playstructure	\$66,311.82
Playground #2 - Playstructure	\$66,311.82
Playground #2 - Tot Turf	\$23,335.13
Playground #3 - Playstructure	\$66,311.82
Playground #3 - Tot Turf	\$26,587.73
Playground #4 - Playstructure	\$53,049.46
Playground #5 - Playstructure	\$26,524.73
Sub Total	\$409,698.98
2031 Fiscal Year	
Grounds: Granite Replenishment (Year 5)	\$97,579.85
Grounds: Irrigation Controllers (Parcel 2)	\$816.43
Grounds: Irrigation Controllers (Parcel 4)	\$3,673.94
Grounds: Monument Lights (P4), Batteries	\$1,802.95
Playground #4 - SolarKing Lights, Battery	\$374.20
Playground #4 - SolarKing Lights, Controller	\$186.42
Playground #4 - SolarKing Lights, Light Bricks	\$851.81

Sierra Verde
Annual Expenditure Detail
Sorted by Description

Playground #4 - Wood Replenish & Rototill	\$4,422.34
Playground #5 - SolarKing Lights, Battery	\$374.20
Playground #5 - SolarKing Lights, Controller	\$186.42
Playground #5 - SolarKing Lights, Light Bricks	\$851.81
Playground #5 - Wood Replenish & Rototill	\$1,632.86
Sub Total	\$112,753.23
2032 Fiscal Year	
Grounds: Granite Replenishment (Year 6)	\$100,116.93
Paint - Pergola Structures (Parcel 4, PG #4 & #5)	\$4,188.29
Playground #3 - SolarKing Lights, Battery	\$383.93
Playground #3 - SolarKing Lights, Controller	\$191.27
Playground #3 - SolarKing Lights, Light Bricks	\$873.96
Sub Total	\$105,754.37
2033 Fiscal Year	
Grounds: Irrigation Pump Station (VFD)	\$5,299.86
Sub Total	\$5,299.86
2034 Fiscal Year	
Grounds: Granite Replenishment (Year 1)	\$110,469.76
Grounds: Monument Lights (P4), Batteries	\$1,947.27
Playground #4 - SolarKing Lights, Battery	\$404.15
Playground #5 - SolarKing Lights, Battery	\$404.15
Sub Total	\$113,225.33
2035 Fiscal Year	
Fencing - Wrought Iron (Replace)	\$150,784.87
Grounds: Granite Replenishment (Year 2)	\$109,144.12
Playground #1 - Light Fixtures (Box Style)	\$13,570.64
Playground #1 - Sand Replenish & Rototill	\$2,412.56
Playground #2 - Light Fixtures (Box Style)	\$3,618.84
Playground #2 - Sand Replenish & Rototill	\$1,960.20
Playground #3 - Sand Replenish & Rototill	\$1,960.20
Playground #3 - SolarKing Lights, Battery	\$414.66
Walls - Block, Repairs	\$78,180.45
Sub Total	\$362,046.54
2036 Fiscal Year	
Grounds: Granite Replenishment (Year 3)	\$124,902.85

Sierra Verde
Annual Expenditure Detail
Sorted by Description

Playground #4 - Wood Replenish & Rototill	\$5,027.92
Playground #5 - Wood Replenish & Rototill	\$1,856.46
Sub Total	\$131,787.24
2037 Fiscal Year	
Grounds: Granite Replenishment (Year 4)	\$86,436.71
Grounds: Monument Lights (P4), Batteries	\$2,103.14
Paint - Pergola Structures (Parcel 4, PG #4 & #5)	\$4,761.83
Paint - Walls, Fencing & Railings	\$103,172.95
Playground #4 - SolarKing Lights, Battery	\$436.50
Playground #5 - SolarKing Lights, Battery	\$436.50
Sub Total	\$197,347.63
2038 Fiscal Year	
Grounds: Granite Replenishment (Year 5)	\$116,786.24
Grounds: Irrigation Pump Station (VFD)	\$6,025.62
Playground #1 - Ramada Roof (Replace)	\$9,282.71
Playground #2 - Ramada Roof (Replace)	\$9,282.71
Playground #3 - SolarKing Lights, Battery	\$447.85
Sub Total	\$141,825.13
2039 Fiscal Year	
Grounds: Granite Replenishment (Year 6)	\$119,822.69
Playground #1 - Tot Turf	\$24,925.46
Sub Total	\$144,748.15
2040 Fiscal Year	
Grounds: Monument Lights (P4), Batteries	\$2,271.49
Playground #4 - SolarKing Lights, Battery	\$471.44
Playground #5 - SolarKing Lights, Battery	\$471.44
Sub Total	\$3,214.37
2041 Fiscal Year	
Grounds: Granite Replenishment (Year 1)	\$132,213.24
Playground #1 - Sand Replenish & Rototill	\$2,814.25
Playground #2 - Sand Replenish & Rototill	\$2,286.57
Playground #3 - Sand Replenish & Rototill	\$2,286.57
Playground #3 - SolarKing Lights, Battery	\$483.70
Playground #4 - Wood Replenish & Rototill	\$5,716.44
Playground #5 - Wood Replenish & Rototill	\$2,110.68

Sierra Verde
Annual Expenditure Detail
Sorted by Description

Sub Total	\$147,911.45
2042 Fiscal Year	
Grounds: Granite Replenishment (Year 2)	\$130,626.68
Grounds: Irrigation Controllers (Parcel 1)	\$1,804.63
Grounds: Irrigation Controllers (Parcel 2)	\$1,804.63
Grounds: Irrigation Controllers (Parcel 3)	\$1,804.63
Grounds: Irrigation Controllers (Parcel 4)	\$3,067.88
Grounds: Irrigation Controllers (Parcel 9)	\$1,804.63
Paint - Pergola Structures (Parcel 4, PG #4 & #5)	\$5,413.90
Sub Total	\$146,327.00
2043 Fiscal Year	
Grounds: Granite Replenishment (Year 3)	\$149,487.16
Grounds: Irrigation Controllers (Parcel 2)	\$1,110.93
Grounds: Irrigation Controllers (Parcel 4)	\$4,999.20
Grounds: Irrigation Pump Station (VFD)	\$6,850.75
Grounds: Monument Lights (P4), Batteries	\$2,453.31
Playground #4 - SolarKing Lights, Battery	\$509.18
Playground #5 - SolarKing Lights, Battery	\$509.18
Sub Total	\$165,919.71
2044 Fiscal Year	
Grounds: Granite Replenishment (Year 4)	\$103,449.82
Playground #3 - SolarKing Lights, Battery	\$522.42
Sub Total	\$103,972.24
2045 Fiscal Year	
Grounds: Granite Replenishment (Year 5)	\$139,772.98
Grounds: Irrigation Pump Station (Equipment)	\$58,472.63
Grounds: Mailboxes, Pedestal Sets (Parcel 1)	\$26,117.78
Grounds: Mailboxes, Pedestal Sets (Parcel 2)	\$22,950.51
Grounds: Mailboxes, Pedestal Sets (Parcel 3)	\$37,227.58
Grounds: Mailboxes, Pedestal Sets (Parcel 4)	\$31,477.77
Grounds: Mailboxes, Pedestal Sets (Parcel 9)	\$25,922.87
Grounds: Monument Lights (P4), Controllers	\$584.73
Grounds: Monument Lights (P4), Fixtures	\$1,598.25
Grounds: Park Equipment, Benches (Parcel 9)	\$3,898.18
Paint - Walls, Fencing & Railings	\$126,690.70
Playground #1 - BB Backboards & Rims	\$3,118.54

Sierra Verde
Annual Expenditure Detail
Sorted by Description

Playground #1 - Park Equipment	\$15,592.70
Playground #2 - Park Equipment	\$15,592.70
Playground #3 - Park Equipment	\$14,130.89
Playground #3 - Ramada Roof (Replace)	\$11,109.80
Playground #4 - Park Equipment	\$3,898.18
Playground #5 - Park Equipment	\$3,898.18
Stand-Alone Ramada - Park Equipment	\$9,745.44
Stand-Alone Ramada - Ramada Roof (Replace)	\$7,309.08
Walls - Block, Repairs	\$101,058.25
Sub Total	\$660,167.70
2046 Fiscal Year	
Grounds: Granite Replenishment (Year 6)	\$143,407.07
Grounds: Monument Lights (P4), Batteries	\$2,649.69
Playground #4 - SolarKing Lights, Battery	\$549.94
Playground #4 - SolarKing Lights, Controller	\$273.97
Playground #4 - SolarKing Lights, Light Bricks	\$1,251.85
Playground #4 - Wood Replenish & Rototill	\$6,499.23
Playground #5 - SolarKing Lights, Battery	\$549.94
Playground #5 - SolarKing Lights, Controller	\$273.97
Playground #5 - SolarKing Lights, Light Bricks	\$1,251.85
Playground #5 - Wood Replenish & Rototill	\$2,399.72
Sub Total	\$159,107.22
2047 Fiscal Year	
Paint - Pergola Structures (Parcel 4, PG #4 & #5)	\$6,155.27
Playground #1 - Sand Replenish & Rototill	\$3,282.81
Playground #2 - Sand Replenish & Rototill	\$2,667.29
Playground #3 - Sand Replenish & Rototill	\$2,667.29
Playground #3 - SolarKing Lights, Battery	\$564.23
Playground #3 - SolarKing Lights, Controller	\$281.09
Playground #3 - SolarKing Lights, Light Bricks	\$1,284.40
Sub Total	\$16,902.38
2048 Fiscal Year	
Grounds: Granite Replenishment (Year 1)	\$158,236.42
Grounds: Irrigation Pump Station (VFD)	\$7,788.88
Grounds: Mailboxes, Pedestal Sets (Parcel 2)	\$3,052.40
Sub Total	\$169,077.71

Sierra Verde

Component Detail

Directed Cash Flow Calculation Method; Sorted by Category

Paint - Pergola Structures (Parcel 4, PG #4 & #5)

Category	030 Painting	Quantity	2 pergolas
		Unit Cost	\$1,500.00
		% of Replacement	100.00%
		Current Cost	\$3,000.00
Placed In Service	01/17	Future Cost	\$3,240.14
Useful Life	5		
		Assigned Reserves at FYB	\$1,200.00
Remaining Life	3	Monthly Member Contribution	\$46.71
Replacement Year	2022	Monthly Interest Contribution	\$1.28
		Total Monthly Contribution	\$47.99

Comments:



The two pergola structures (wood beams & block columns) at the Parcel 4 playgrounds (#4 & #5) were repainted in 2017 (no cost information was provided).

Sierra Verde

Component Detail

Directed Cash Flow Calculation Method; Sorted by Category

Paint - Walls, Fencing & Railings

Category	030 Painting	Quantity	1 total
		Unit Cost	\$65,000.00
		% of Replacement	100.00%
		Current Cost	\$65,000.00
		Future Cost	\$68,423.94
Placed In Service	07/13		
Useful Life	8		
		Assigned Reserves at FYB	\$47,666.67
Remaining Life	2	Monthly Member Contribution	\$704.04
Replacement Year	2021	Monthly Interest Contribution	\$44.51
		Total Monthly Contribution	\$748.55

Comments:



The block walls (148,140 sq. ft.), wrought iron fencing (14,525 sq. ft.) & culvert railings (steel split rail fencing) throughout the community (Parcels 1, 2, 3, 4 & 9) were repainted in mid-2013 by Titan Painting at a cost of \$55,085. This component budgets to repaint these components every eight (8) years. Should the client wish to paint the wrought iron fencing and/or culvert railings on a more frequent basis, we will budget to do so at their request.

Sierra Verde

Component Detail

Directed Cash Flow Calculation Method; Sorted by Category

Fencing - Steel Split Rail, Unfunded

Category	040 Fencing/Walls	Quantity	1 comment
		Unit Cost	\$0.00
		% of Replacement	0.00%
		Current Cost	\$0.00
Placed In Service	01/05	Future Cost	\$0.00
Useful Life	n.a.		
		Assigned Reserves at FYB	\$0.00
Remaining Life	n.a.	Monthly Member Contribution	\$0.00
Replacement Year	n.a.	Monthly Interest Contribution	\$0.00
		Total Monthly Contribution	\$0.00

Comments:



We are not budgeting to replace the steel split rail fencing because it has an indefinite life. Repairs should be handled on an “as needed” basis using operating funds.

Sierra Verde

Component Detail

Directed Cash Flow Calculation Method; Sorted by Category

Fencing - Wrought Iron (Replace)

Category	040 Fencing/Walls	Quantity	1 total
		Unit Cost	\$100,000.00
		% of Replacement	100.00%
		Current Cost	\$100,000.00
		Future Cost	\$150,784.87
Placed In Service	01/05		
Useful Life	30		
		Assigned Reserves at FYB	\$0.00
Remaining Life	16	Monthly Member Contribution	\$520.56
Replacement Year	2035	Monthly Interest Contribution	\$2.79
		Total Monthly Contribution	\$523.35

Comments:



This component will accumulate funds on a 30 year cycle for the replacement of the following wrought iron fencing throughout the community. The accumulated funds should be used "as needed".

170 - LF of 2' fencing (Parcel 1)

358 - LF of 2' fencing (Parcel 3)

220 - LF of 6' fencing (Parcel 3)

165 - LF of 7'10" fencing (Parcel 3)

805 - LF of 3' fencing (Parcel 4 - The Cottages)

1,170 - LF of 6' fencing (Parcel 4 - The Cottages)

715 - LF of 2' fencing (Parcel 9)

Sierra Verde

Component Detail

Directed Cash Flow Calculation Method; Sorted by Category

Walls - Block, Repairs

Category	040 Fencing/Walls	Quantity	148,140 sq. ft.
		Unit Cost	\$14.000
		% of Replacement	2.50%
		Current Cost	\$51,849.00
		Future Cost	\$78,180.45
Placed In Service	01/05		
Useful Life	10		
Adjustment	+20	Assigned Reserves at FYB	\$0.00
Remaining Life	16	Monthly Member Contribution	\$269.90
Replacement Year	2035	Monthly Interest Contribution	\$1.44
		Total Monthly Contribution	\$271.35

Comments:



This component will accumulate funds for 30 years, and then on a continuous 10 year cycle, for the major repair/replacement of a percentage of the common area walls. The accumulated funds should be used "as needed", and the percentage budgeted for repair/replacement should be adjusted over time as conditions dictate.

Sierra Verde

Component Detail

Directed Cash Flow Calculation Method; Sorted by Category

Stand-Alone Ramada - Park Equipment

Category	060 Stand-Alone Ramada Parcel 2	Quantity	1 total
		Unit Cost	\$5,000.00
		% of Replacement	100.00%
		Current Cost	\$5,000.00
		Future Cost	\$5,832.49
Placed In Service	01/05		
Useful Life	20		
		Assigned Reserves at FYB	\$3,500.00
Remaining Life	6	Monthly Member Contribution	\$23.28
Replacement Year	2025	Monthly Interest Contribution	\$3.12
		Total Monthly Contribution	\$26.40

Comments:



This component will accumulate funds on a 20 year cycle for the replacement of the following park equipment on an "as needed" basis:

- 1 - 6' picnic table (center post)
- 2 - 6' benches (in-ground)
- 1 - trash receptacle w/lid
- 2 - BBQ grills, charcoal, pedestal mounted

Location: Parcel 2 (Gelding Drive & 142nd Lane)

Sierra Verde

Component Detail

Directed Cash Flow Calculation Method; Sorted by Category

Stand-Alone Ramada - Ramada Roof (Replace)

Category	060 Stand-Alone Ramada Parcel 2	Quantity	1 total
		Unit Cost	\$3,750.00
		% of Replacement	100.00%
		Current Cost	\$3,750.00
		Future Cost	\$4,374.37
Placed In Service	01/05		
Useful Life	20		
		Assigned Reserves at FYB	\$2,625.00
Remaining Life	6	Monthly Member Contribution	\$17.46
Replacement Year	2025	Monthly Interest Contribution	\$2.34
		Total Monthly Contribution	\$19.80

Comments:



This component budgets to replace the 16' x 16' ramada roof on a 20 year cycle.

Location: Parcel 2 (Gelding Drive & 142nd Lane)

Sierra Verde

Component Detail

Directed Cash Flow Calculation Method; Sorted by Category

Playground #1 - BB Backboards & Rims

Category	061 Playground #1	Quantity	2 sets
		Unit Cost	\$800.000
		% of Replacement	100.00%
		Current Cost	\$1,600.00
Placed In Service	01/05	Future Cost	\$1,866.40
Useful Life	20		
		Assigned Reserves at FYB	\$1,120.00
Remaining Life	6	Monthly Member Contribution	\$7.45
Replacement Year	2025	Monthly Interest Contribution	\$1.00
		Total Monthly Contribution	\$8.45

Comments:



This component budgets to replace the metal basketball backboards & rims (2).

Location: Parcel 2 (Gelding Drive & 141st Avenue)

Sierra Verde

Component Detail

Directed Cash Flow Calculation Method; Sorted by Category

Playground #1 - Light Fixtures (Box Style)

Category	061 Playground #1	Quantity	15 fixtures
		Unit Cost	\$600.00
		% of Replacement	100.00%
		Current Cost	\$9,000.00
Placed In Service	01/05	Future Cost	\$13,570.64
Useful Life	30		
		Assigned Reserves at FYB	\$0.00
Remaining Life	16	Monthly Member Contribution	\$46.85
Replacement Year	2035	Monthly Interest Contribution	\$0.26
		Total Monthly Contribution	\$47.11

Comments:



This component budgets to replace the pole mounted, box style light fixtures at the playstructure play area, basketball court & adjacent walkways.

Location: Parcel 2 (Gelding Drive & 141st Avenue)

Sierra Verde

Component Detail

Directed Cash Flow Calculation Method; Sorted by Category

Playground #1 - Park Equipment

Category	061 Playground #1	Quantity	1 total
		Unit Cost	\$8,000.00
		% of Replacement	100.00%
		Current Cost	\$8,000.00
Placed In Service	01/05	Future Cost	\$9,331.99
Useful Life	20		
		Assigned Reserves at FYB	\$5,600.00
Remaining Life	6	Monthly Member Contribution	\$37.25
Replacement Year	2025	Monthly Interest Contribution	\$4.99
		Total Monthly Contribution	\$42.24

Comments:



This component will accumulate funds on a 20 year cycle for the replacement of the following park equipment on an "as needed" basis:

- 2 - 6' picnic tables (center post)
- 3 - 6' benches (in-ground)
- 2 - trash receptacles w/lids
- 2 - BBQ grills, charcoal, pedestal mounted

Location: Parcel 2 (Gelding Drive & 141st Avenue)

Sierra Verde

Component Detail

Directed Cash Flow Calculation Method; Sorted by Category

Playground #1 - Playstructure

Category	061 Playground #1	Quantity	1 total
		Unit Cost	\$50,000.00
		% of Replacement	100.00%
		Current Cost	\$50,000.00
		Future Cost	\$66,311.82
Placed In Service	01/05		
Useful Life	25		
		Assigned Reserves at FYB	\$0.00
Remaining Life	11	Monthly Member Contribution	\$364.88
Replacement Year	2030	Monthly Interest Contribution	\$1.95
		Total Monthly Contribution	\$366.84

Comments:



This component includes a provision to replace the Playworld Systems playstructure.

Location: Parcel 2 (Gelding Drive & 141st Avenue)

Roughly \$15,000 worth of repair work has been completed on this playstructure from 2014 - 2018. Accumulated funds should continue to be used for repair work on an "as needed" basis.

Sierra Verde

Component Detail

Directed Cash Flow Calculation Method; Sorted by Category

Playground #1 - Ramada Roof (Replace)

Category	061 Playground #1	Quantity	1 total
		Unit Cost	\$5,700.00
		% of Replacement	100.00%
		Current Cost	\$5,700.00
		Future Cost	\$9,282.71
Placed In Service	07/18		
Useful Life	20		
		Assigned Reserves at FYB	\$0.00
Remaining Life	19	Monthly Member Contribution	\$25.54
Replacement Year	2038	Monthly Interest Contribution	\$0.14
		Total Monthly Contribution	\$25.68

Comments:



\$5,700 will be spent in mid-2018 to replace the 20' x 20' ramada roof due to vandalism. This component budgets to replace the ramada roof on a 20 year cycle.

Location: Parcel 2 (Gelding Drive & 141st Avenue)

Sierra Verde

Component Detail

Directed Cash Flow Calculation Method; Sorted by Category

Playground #1 - Sand Replenish & Rototill

Category	061 Playground #1	Quantity	1 total
		Unit Cost	\$1,600.00
		% of Replacement	100.00%
		Current Cost	\$1,600.00
Placed In Service	08/17	Future Cost	\$1,773.00
Useful Life	6		
		Assigned Reserves at FYB	\$418.46
Remaining Life	4	Monthly Member Contribution	\$22.97
Replacement Year	2023	Monthly Interest Contribution	\$0.48
		Total Monthly Contribution	\$23.45

Comments:



\$1,546.66 was spent in August 2017 to replenish & rototill the sand the playstructure play area. This component budgets for similar work every six (6) years.

Location: Parcel 2 (Gelding Drive & 141st Avenue)

Sierra Verde

Component Detail

Directed Cash Flow Calculation Method; Sorted by Category

Playground #1 - Tot Turf

Category	061 Playground #1	Quantity	663 sq. ft.
		Unit Cost	\$22.500
		% of Replacement	100.00%
		Current Cost	\$14,917.50
Placed In Service	01/05	Future Cost	\$24,925.46
Useful Life	20		
Adjustment	-6	Assigned Reserves at FYB	\$14,917.50
Remaining Life	0	Monthly Member Contribution	\$63.96
Replacement Year	2019	Monthly Interest Contribution	\$0.34
		Total Monthly Contribution	\$64.30

Comments:



The Tot Turf at this playstructure play area received \$4,807.67 worth of repairs in 2014. Currently, this Tot Turf is in poor condition, and may require replacement. This component budgets to replace this Tot Turf in 2019. Should it be determined that this Tot Turf can be repaired, or re-topped, we will make the necessary adjustment to this component in a revision or future update of this report.

Location: Parcel 2 (Gelding Drive & 141st Avenue)

Sierra Verde

Component Detail

Directed Cash Flow Calculation Method; Sorted by Category

Playground #2 - Light Fixtures (Box Style)

Category	062 Playground #2	Quantity	4 fixtures
		Unit Cost	\$600.000
		% of Replacement	100.00%
		Current Cost	\$2,400.00
Placed In Service	01/05	Future Cost	\$3,618.84
Useful Life	30		
		Assigned Reserves at FYB	\$0.00
Remaining Life	16	Monthly Member Contribution	\$12.49
Replacement Year	2035	Monthly Interest Contribution	\$0.07
		Total Monthly Contribution	\$12.56

Comments:



This component budgets to replace the pole mounted, box style light fixtures at the playstructure play area & adjacent walkways.

Location: Parcel 3 (140th Lane & St. Moritz Lane)

Sierra Verde

Component Detail

Directed Cash Flow Calculation Method; Sorted by Category

Playground #2 - Park Equipment

Category	062 Playground #2	Quantity	1 total
		Unit Cost	\$8,000.00
		% of Replacement	100.00%
		Current Cost	\$8,000.00
		Future Cost	\$9,331.99
Placed In Service	01/05		
Useful Life	20		
		Assigned Reserves at FYB	\$5,600.00
Remaining Life	6	Monthly Member Contribution	\$37.25
Replacement Year	2025	Monthly Interest Contribution	\$4.99
		Total Monthly Contribution	\$42.24

Comments:



This component will accumulate funds on a 20 year cycle for the replacement of the following park equipment on an "as needed" basis:

- 2 - 6' picnic tables (center post)
- 3 - 6' benches (in-ground)
- 2 - trash receptacles w/lids
- 2 - BBQ grills, charcoal, pedestal mounted

Location: Parcel 3 (140th Lane & St. Moritz Lane)

Sierra Verde

Component Detail

Directed Cash Flow Calculation Method; Sorted by Category

Playground #2 - Playstructure

Category	062 Playground #2	Quantity	1 total
		Unit Cost	\$50,000.00
		% of Replacement	100.00%
		Current Cost	\$50,000.00
		Future Cost	\$66,311.82
Placed In Service	01/05		
Useful Life	25		
		Assigned Reserves at FYB	\$0.00
Remaining Life	11	Monthly Member Contribution	\$364.88
Replacement Year	2030	Monthly Interest Contribution	\$1.95
		Total Monthly Contribution	\$366.84

Comments:



This component includes a provision to replace the Playworld Systems playstructure.

Location: Parcel 3 (140th Lane & St. Moritz Lane)

Sierra Verde

Component Detail

Directed Cash Flow Calculation Method; Sorted by Category

Playground #2 - Ramada Roof (Replace)

Category	062 Playground #2	Quantity	1 total
		Unit Cost	\$5,700.00
		% of Replacement	100.00%
		Current Cost	\$5,700.00
		Future Cost	\$9,282.71
Placed In Service	07/18		
Useful Life	20		
		Assigned Reserves at FYB	\$0.00
Remaining Life	19	Monthly Member Contribution	\$25.54
Replacement Year	2038	Monthly Interest Contribution	\$0.14
		Total Monthly Contribution	\$25.68

Comments:



\$5,700 will be spent in mid-2018 to replace the 20' x 20' ramada roof due to vandalism. This component budgets to replace the ramada roof on a 20 year cycle.

Location: Parcel 3 (140th Lane & St. Moritz Lane)

Sierra Verde

Component Detail

Directed Cash Flow Calculation Method; Sorted by Category

Playground #2 - Sand Replenish & Rototill

Category	062 Playground #2	Quantity	1 total
		Unit Cost	\$1,300.00
		% of Replacement	100.00%
		Current Cost	\$1,300.00
		Future Cost	\$1,440.56
Placed In Service	08/17		
Useful Life	6		
		Assigned Reserves at FYB	\$340.00
Remaining Life	4	Monthly Member Contribution	\$18.67
Replacement Year	2023	Monthly Interest Contribution	\$0.39
		Total Monthly Contribution	\$19.06

Comments:



\$1,246.66 was spent in August 2017 to replenish & rototill the sand the playstructure play area. This component budgets for similar work every six (6) years.

Location: Parcel 3 (140th Lane & St. Moritz Lane)

Sierra Verde

Component Detail

Directed Cash Flow Calculation Method; Sorted by Category

Playground #2 - Tot Turf

Category	062 Playground #2	Quantity	782 sq. ft.
		Unit Cost	\$22.500
		% of Replacement	100.00%
		Current Cost	\$17,595.00
Placed In Service	01/05	Future Cost	\$23,335.13
Useful Life	20		
Adjustment	+5	Assigned Reserves at FYB	\$0.00
Remaining Life	11	Monthly Member Contribution	\$128.40
Replacement Year	2030	Monthly Interest Contribution	\$0.69
		Total Monthly Contribution	\$129.09

Comments:



The Tot Turf at this playstructure play area received \$1,173 worth of aromatic urethane coating in 2014, and then was re-topped in November 2017 at a cost of \$6,874. This component budgets to replace this Tot Turf in conjunction with the replacement of the playstructure. Accumulated funds should be used for repair work on an "as needed" basis.

Location: Parcel 3 (140th Lane & St. Moritz Lane)

Sierra Verde

Component Detail

Directed Cash Flow Calculation Method; Sorted by Category

Playground #3 - Park Equipment

Category	063 Playground #3	Quantity	1 total
		Unit Cost	\$7,250.00
		% of Replacement	100.00%
		Current Cost	\$7,250.00
		Future Cost	\$8,457.11
Placed In Service	01/05		
Useful Life	20		
		Assigned Reserves at FYB	\$5,075.00
Remaining Life	6	Monthly Member Contribution	\$33.76
Replacement Year	2025	Monthly Interest Contribution	\$4.51
		Total Monthly Contribution	\$38.27

Comments:



This component will accumulate funds on a 20 year cycle for the replacement of the following park equipment on an "as needed" basis:

- 2 - 6' picnic tables (center post)
- 3 - 6' benches (in-ground)
- 1 - trash receptacle w/lid
- 2 - BBQ grills, charcoal, pedestal mounted

Location: Parcel 3 (142nd Lane cul-de-sac)

Sierra Verde

Component Detail

Directed Cash Flow Calculation Method; Sorted by Category

Playground #3 - Playstructure

Category	063 Playground #3	Quantity	1 total
		Unit Cost	\$50,000.00
		% of Replacement	100.00%
		Current Cost	\$50,000.00
Placed In Service	01/05	Future Cost	\$66,311.82
Useful Life	25		
		Assigned Reserves at FYB	\$0.00
Remaining Life	11	Monthly Member Contribution	\$364.88
Replacement Year	2030	Monthly Interest Contribution	\$1.95
		Total Monthly Contribution	\$366.84

Comments:



This component includes a provision to replace the Playworld Systems playstructure.

Location: Parcel 3 (142nd Lane cul-de-sac)

Some repair work was done to this playstructure in 2014. Accumulated funds should continue to be used for repair work on an "as needed" basis.

Sierra Verde

Component Detail

Directed Cash Flow Calculation Method; Sorted by Category

Playground #3 - Ramada Roof (Replace)

Category	063 Playground #3	Quantity	1 total
		Unit Cost	\$5,700.00
		% of Replacement	100.00%
		Current Cost	\$5,700.00
		Future Cost	\$6,649.04
Placed In Service	01/05		
Useful Life	20		
		Assigned Reserves at FYB	\$3,990.00
Remaining Life	6	Monthly Member Contribution	\$26.54
Replacement Year	2025	Monthly Interest Contribution	\$3.55
		Total Monthly Contribution	\$30.09

Comments:



This component budgets to replace the 20' x 20' ramada roof on a 20 year cycle.

Location: Parcel 3 (142nd Lane cul-de-sac)

Sierra Verde

Component Detail

Directed Cash Flow Calculation Method; Sorted by Category

Playground #3 - Sand Replenish & Rototill

Category	063 Playground #3	Quantity	1 total
		Unit Cost	\$1,300.00
		% of Replacement	100.00%
		Current Cost	\$1,300.00
		Future Cost	\$1,440.56
Placed In Service	08/17		
Useful Life	6		
		Assigned Reserves at FYB	\$340.00
Remaining Life	4	Monthly Member Contribution	\$18.67
Replacement Year	2023	Monthly Interest Contribution	\$0.39
		Total Monthly Contribution	\$19.06

Comments:



\$1,246.66 was spent in August 2017 to replenish & rototill the sand the playstructure play area. This component budgets for similar work every six (6) years.

Location: Parcel 3 (142nd Lane cul-de-sac)

Sierra Verde

Component Detail

Directed Cash Flow Calculation Method; Sorted by Category

Playground #3 - SolarKing Lights, Battery

Category	063 Playground #3	Quantity	1 battery
		Unit Cost	\$275.000
		% of Replacement	100.00%
		Current Cost	\$275.00
		Future Cost	\$282.15
Placed In Service	02/17		
Useful Life	3		
		Assigned Reserves at FYB	\$180.71
Remaining Life	1	Monthly Member Contribution	\$7.22
Replacement Year	2020	Monthly Interest Contribution	\$0.20
		Total Monthly Contribution	\$7.42

Comments:



This component budgets to replace the 103 amp-hour battery associated with the SolarKing Sentinel lighting system.

Location: Parcel 3 (142nd Lane cul-de-sac)

Sierra Verde

Component Detail

Directed Cash Flow Calculation Method; Sorted by Category

Playground #3 - SolarKing Lights, Controller

Category	063 Playground #3	Quantity	1 controller
		Unit Cost	\$137.000
		% of Replacement	100.00%
		Current Cost	\$137.00
		Future Cost	\$191.27
Placed In Service	02/17		
Useful Life	15		
		Assigned Reserves at FYB	\$0.00
Remaining Life	13	Monthly Member Contribution	\$0.86
Replacement Year	2032	Monthly Interest Contribution	\$0.00
		Total Monthly Contribution	\$0.86

Comments:



This component budgets to replace the Morningstar SunLight 10L controller associated with the SolarKing Sentinel lighting system.

Location: Parcel 3 (142nd Lane cul-de-sac)

Sierra Verde

Component Detail

Directed Cash Flow Calculation Method; Sorted by Category

Playground #3 - SolarKing Lights, Light Bricks

Category	063 Playground #3	Quantity	2 light bricks
		Unit Cost	\$313.000
		% of Replacement	100.00%
		Current Cost	\$626.00
		Future Cost	\$873.96
Placed In Service	02/17		
Useful Life	15		
		Assigned Reserves at FYB	\$0.00
Remaining Life	13	Monthly Member Contribution	\$3.92
Replacement Year	2032	Monthly Interest Contribution	\$0.02
		Total Monthly Contribution	\$3.94

Comments:



This component budgets to replace the 72-LED light bricks (2) associated with the SolarKing Sentinel lighting system.

Location: Parcel 3 (142nd Lane cul-de-sac)

Sierra Verde

Component Detail

Directed Cash Flow Calculation Method; Sorted by Category

Playground #3 - Tot Turf

Category	063 Playground #3	Quantity	891 sq. ft.
		Unit Cost	\$22.500
		% of Replacement	100.00%
		Current Cost	\$20,047.50
		Future Cost	\$26,587.73
Placed In Service	01/05		
Useful Life	20		
Adjustment	+5	Assigned Reserves at FYB	\$0.00
Remaining Life	11	Monthly Member Contribution	\$146.30
Replacement Year	2030	Monthly Interest Contribution	\$0.79
		Total Monthly Contribution	\$147.09

Comments:



The Tot Turf at this playstructure play area received \$1,336 worth of aromatic urethane coating in 2014, and another coating & repairs in 2017 at a cost of \$2,306.13. This component budgets to replace this Tot Turf in conjunction with the replacement of the playstructure. Accumulated funds should be used for repair work on an "as needed" basis.

Location: Parcel 3 (142nd Lane cul-de-sac)

Sierra Verde

Component Detail

Directed Cash Flow Calculation Method; Sorted by Category

Playground #4 - Park Equipment

Category	064 Playground #4	Quantity	1 total
		Unit Cost	\$2,000.00
		% of Replacement	100.00%
		Current Cost	\$2,000.00
Placed In Service	01/05	Future Cost	\$2,333.00
Useful Life	20		
		Assigned Reserves at FYB	\$1,400.00
Remaining Life	6	Monthly Member Contribution	\$9.31
Replacement Year	2025	Monthly Interest Contribution	\$1.25
		Total Monthly Contribution	\$10.56

Comments:



This component will accumulate funds on a 20 year cycle for the replacement of the following park equipment on an "as needed" basis:

2 - 6' benches

Location: Parcel 4 (south play area)

Sierra Verde

Component Detail

Directed Cash Flow Calculation Method; Sorted by Category

Playground #4 - Playstructure

Category	064 Playground #4	Quantity	1 total
		Unit Cost	\$40,000.00
		% of Replacement	100.00%
		Current Cost	\$40,000.00
		Future Cost	\$53,049.46
Placed In Service	01/05		
Useful Life	25		
		Assigned Reserves at FYB	\$0.00
Remaining Life	11	Monthly Member Contribution	\$291.91
Replacement Year	2030	Monthly Interest Contribution	\$1.56
		Total Monthly Contribution	\$293.47

Comments:



This component includes a provision to replace the Miracle playstructure, swing set & Spring Mates (2).

Location: Parcel 4 (south play area)

Some repair work was done to the swing set in 2014. Accumulated funds should continue to be used for repair work on an "as needed" basis.

Sierra Verde

Component Detail

Directed Cash Flow Calculation Method; Sorted by Category

Playground #4 - SolarKing Lights, Battery

Category	064 Playground #4	Quantity	1 battery
		Unit Cost	\$275.000
		% of Replacement	100.00%
		Current Cost	\$275.00
Placed In Service	06/16	Future Cost	\$297.01
Useful Life	3		
		Assigned Reserves at FYB	\$275.00
Remaining Life	0	Monthly Member Contribution	\$6.93
Replacement Year	2019	Monthly Interest Contribution	\$0.04
		Total Monthly Contribution	\$6.97

Comments:



This component budgets to replace the 103 amp-hour battery associated with the SolarKing Sentinel lighting system.

Location: Parcel 4 (south play area)

Sierra Verde

Component Detail

Directed Cash Flow Calculation Method; Sorted by Category

Playground #4 - SolarKing Lights, Controller

Category	064 Playground #4	Quantity	1 controller
		Unit Cost	\$137.000
		% of Replacement	100.00%
		Current Cost	\$137.00
		Future Cost	\$186.42
Placed In Service	06/16		
Useful Life	15		
		Assigned Reserves at FYB	\$0.00
Remaining Life	12	Monthly Member Contribution	\$0.92
Replacement Year	2031	Monthly Interest Contribution	\$0.00
		Total Monthly Contribution	\$0.92

Comments:



This component budgets to replace the Morningstar SunLight 10L controller associated with the SolarKing Sentinel lighting system.

Location: Parcel 4 (south play area)

Sierra Verde

Component Detail

Directed Cash Flow Calculation Method; Sorted by Category

Playground #4 - SolarKing Lights, Light Bricks

Category	064 Playground #4	Quantity	2 light bricks
		Unit Cost	\$313.000
		% of Replacement	100.00%
		Current Cost	\$626.00
		Future Cost	\$851.81
Placed In Service	06/16		
Useful Life	15		
		Assigned Reserves at FYB	\$0.00
Remaining Life	12	Monthly Member Contribution	\$4.22
Replacement Year	2031	Monthly Interest Contribution	\$0.02
		Total Monthly Contribution	\$4.24

Comments:



This component budgets to replace the 72-LED light bricks (2) associated with the SolarKing Sentinel lighting system.

Location: Parcel 4 (south play area)

Sierra Verde

Component Detail

Directed Cash Flow Calculation Method; Sorted by Category

Playground #4 - Wood Replenish & Rototill

Category	064 Playground #4	Quantity	1 total
		Unit Cost	\$3,250.00
		% of Replacement	100.00%
		Current Cost	\$3,250.00
		Future Cost	\$3,421.20
Placed In Service	05/16		
Useful Life	5		
		Assigned Reserves at FYB	\$1,857.14
Remaining Life	2	Monthly Member Contribution	\$54.35
Replacement Year	2021	Monthly Interest Contribution	\$1.87
		Total Monthly Contribution	\$56.22

Comments:



\$2,587.50 was spent in February 2014 to replenish & rototill the wood fiber the playstructure play area, and another \$3,036 was spent in March 2016. This component budgets for similar work every five (5) years.

Location: Parcel 4 (south play area).

Sierra Verde

Component Detail

Directed Cash Flow Calculation Method; Sorted by Category

Playground #5 - Park Equipment

Category	065 Playground #5	Quantity	1 total
		Unit Cost	\$2,000.00
		% of Replacement	100.00%
		Current Cost	\$2,000.00
Placed In Service	01/05	Future Cost	\$2,333.00
Useful Life	20		
		Assigned Reserves at FYB	\$1,400.00
Remaining Life	6	Monthly Member Contribution	\$9.31
Replacement Year	2025	Monthly Interest Contribution	\$1.25
		Total Monthly Contribution	\$10.56

Comments:



This component will accumulate funds on a 20 year cycle for the replacement of the following park equipment on an "as needed" basis:

2 - 6' benches

Location: Parcel 4 (north play area)

Sierra Verde

Component Detail

Directed Cash Flow Calculation Method; Sorted by Category

Playground #5 - Playstructure

Category	065 Playground #5	Quantity	1 total
		Unit Cost	\$20,000.00
		% of Replacement	100.00%
		Current Cost	\$20,000.00
		Future Cost	\$26,524.73
Placed In Service	01/05		
Useful Life	25		
		Assigned Reserves at FYB	\$0.00
Remaining Life	11	Monthly Member Contribution	\$145.95
Replacement Year	2030	Monthly Interest Contribution	\$0.79
		Total Monthly Contribution	\$146.74

Comments:



This component includes a provision to replace the Miracle playstructure.

Location: Parcel 4 (north play area)

Some repair work was done to this playstructure in 2014. Accumulated funds should continue to be used for repair work on an "as needed" basis.

Sierra Verde

Component Detail

Directed Cash Flow Calculation Method; Sorted by Category

Playground #5 - SolarKing Lights, Battery

Category	065 Playground #5	Quantity	1 battery
		Unit Cost	\$275.000
		% of Replacement	100.00%
		Current Cost	\$275.00
Placed In Service	06/16	Future Cost	\$297.01
Useful Life	3		
		Assigned Reserves at FYB	\$275.00
Remaining Life	0	Monthly Member Contribution	\$6.93
Replacement Year	2019	Monthly Interest Contribution	\$0.04
		Total Monthly Contribution	\$6.97

Comments:



This component budgets to replace the 103 amp-hour battery associated with the SolarKing Sentinel lighting system.

Location: Parcel 4 (north play area)

Sierra Verde

Component Detail

Directed Cash Flow Calculation Method; Sorted by Category

Playground #5 - SolarKing Lights, Controller

Category	065 Playground #5	Quantity	1 controller
		Unit Cost	\$137.000
		% of Replacement	100.00%
		Current Cost	\$137.00
		Future Cost	\$186.42
Placed In Service	06/16		
Useful Life	15		
		Assigned Reserves at FYB	\$0.00
Remaining Life	12	Monthly Member Contribution	\$0.92
Replacement Year	2031	Monthly Interest Contribution	\$0.00
		Total Monthly Contribution	\$0.92

Comments:



This component budgets to replace the Morningstar SunLight 10L controller associated with the SolarKing Sentinel lighting system.

Location: Parcel 4 (north play area)

Sierra Verde

Component Detail

Directed Cash Flow Calculation Method; Sorted by Category

Playground #5 - SolarKing Lights, Light Bricks

Category	065 Playground #5	Quantity	2 light bricks
		Unit Cost	\$313.000
		% of Replacement	100.00%
		Current Cost	\$626.00
		Future Cost	\$851.81
Placed In Service	06/16		
Useful Life	15		
		Assigned Reserves at FYB	\$0.00
Remaining Life	12	Monthly Member Contribution	\$4.22
Replacement Year	2031	Monthly Interest Contribution	\$0.02
		Total Monthly Contribution	\$4.24

Comments:



This component budgets to replace the 72-LED light bricks (2) associated with the SolarKing Sentinel lighting system.

Location: Parcel 4 (north play area)

Sierra Verde

Component Detail

Directed Cash Flow Calculation Method; Sorted by Category

Playground #5 - Wood Replenish & Rototill

Category	065 Playground #5	Quantity	1 total
		Unit Cost	\$1,200.00
		% of Replacement	100.00%
		Current Cost	\$1,200.00
		Future Cost	\$1,263.21
Placed In Service	05/16		
Useful Life	5		
		Assigned Reserves at FYB	\$685.71
Remaining Life	2	Monthly Member Contribution	\$20.07
Replacement Year	2021	Monthly Interest Contribution	\$0.70
		Total Monthly Contribution	\$20.76

Comments:



\$621 was spent in February 2014 to replenish & rototill the wood fiber the playstructure play area, and another \$1,148 was spent in March 2016. This component budgets for similar work every five (5) years.

Location: Parcel 4 (north play area).

Sierra Verde

Component Detail

Directed Cash Flow Calculation Method; Sorted by Category

Grounds: Concrete Components (Unfunded)
--

Category	100 Grounds	Quantity	1 comment
		Unit Cost	\$0.00
		% of Replacement	0.00%
		Current Cost	\$0.00
Placed In Service	01/05	Future Cost	\$0.00
Useful Life	n.a.		
		Assigned Reserves at FYB	\$0.00
Remaining Life	n.a.	Monthly Member Contribution	\$0.00
Replacement Year	n.a.	Monthly Interest Contribution	\$0.00
		Total Monthly Contribution	\$0.00

Comments:



We are not budgeting for repair or replacement of concrete components in this analysis. It is anticipated that any repairs/replacements required will be addressed immediately due to safety concerns. There should not be a need for complete replacement at a single point in time, and good maintenance practice won't allow the need for repairs to accumulate to a point of major expense. We recommend that a line item be set up in the annual operating budget to account for potential concrete repairs/replacements on an "as needed" basis. However, should the client wish to include budgeting for concrete components as a reserve expense, we will do so at their request (cost and useful life to be provided by client).

Sierra Verde

Component Detail

Directed Cash Flow Calculation Method; Sorted by Category

Grounds: Drywells, Maintenance (Unfunded)

Category	100 Grounds	Quantity	1 comment
		Unit Cost	\$0.00
		% of Replacement	0.00%
		Current Cost	\$0.00
Placed In Service	01/05	Future Cost	\$0.00
Useful Life	n.a.		
		Assigned Reserves at FYB	\$0.00
Remaining Life	n.a.	Monthly Member Contribution	\$0.00
Replacement Year	n.a.	Monthly Interest Contribution	\$0.00
		Total Monthly Contribution	\$0.00

Comments:



Drywell maintenance is accounted for in the client's operating budget. The following comments apply:

Drywell systems should be inspected annually to determine how much debris has accumulated in the system and to develop a clean out schedule. Some drywell systems will require immediate repair of broken components and clean out, while others won't require maintenance for a number of years. On average, drywell systems require clean out every 5 - 7 years. A drywell should be cleaned out once 10% or more of the chamber is occupied. If maintained properly, drywells are designed to last as long as any other part of the community infrastructure. Thus, no provision has been included for their replacement.

Sierra Verde

Component Detail

Directed Cash Flow Calculation Method; Sorted by Category

Grounds: Granite Replenishment (Year 1)

Category	100 Grounds	Quantity	1 total
		Unit Cost	\$75,168.00
		% of Replacement	100.00%
		Current Cost	\$75,168.00
		Future Cost	\$77,122.37
Placed In Service	01/14		
Useful Life	7		
Adjustment	-1	Assigned Reserves at FYB	\$62,640.00
Remaining Life	1	Monthly Member Contribution	\$1,003.52
Replacement Year	2020	Monthly Interest Contribution	\$58.91
		Total Monthly Contribution	\$1,062.44

Comments:



Granite was last replenished in 2014. In May 2018, the client received a bid from Stillwater Landscape Management that provides a granite replenishment schedule for six years from 2020 - 2025. The client has advised us that when the six year cycle is completed they will skip one year, and then start the cycle again the following year.

This component accounts for Year 1 of the granite replenishment cycle in 2020, and then on a seven (7) year cycle.

Sierra Verde

Component Detail

Directed Cash Flow Calculation Method; Sorted by Category

Grounds: Granite Replenishment (Year 2)

Category	100 Grounds	Quantity	1 total
		Unit Cost	\$72,384.00
		% of Replacement	100.00%
		Current Cost	\$72,384.00
Placed In Service	01/14	Future Cost	\$76,196.90
Useful Life	7		
		Assigned Reserves at FYB	\$51,702.86
Remaining Life	2	Monthly Member Contribution	\$834.18
Replacement Year	2021	Monthly Interest Contribution	\$48.66
		Total Monthly Contribution	\$882.84

Comments:



This component accounts for Year 2 of the granite replenishment cycle in 2021, and then on a seven (7) year cycle.

Sierra Verde

Component Detail

Directed Cash Flow Calculation Method; Sorted by Category

Grounds: Granite Replenishment (Year 3)

Category	100 Grounds	Quantity	1 total
		Unit Cost	\$80,736.00
		% of Replacement	100.00%
		Current Cost	\$80,736.00
		Future Cost	\$87,198.56
Placed In Service	01/14		
Useful Life	7		
Adjustment	+1	Assigned Reserves at FYB	\$50,460.00
Remaining Life	3	Monthly Member Contribution	\$819.90
Replacement Year	2022	Monthly Interest Contribution	\$47.52
		Total Monthly Contribution	\$867.42

Comments:



This component accounts for Year 3 of the granite replenishment cycle in 2022, and then on a seven (7) year cycle.

Sierra Verde

Component Detail

Directed Cash Flow Calculation Method; Sorted by Category

Grounds: Granite Replenishment (Year 4)

Category	100 Grounds	Quantity	1 total
		Unit Cost	\$54,456.00
		% of Replacement	100.00%
		Current Cost	\$54,456.00
		Future Cost	\$60,344.15
Placed In Service	01/14		
Useful Life	7		
Adjustment	+2	Assigned Reserves at FYB	\$30,253.33
Remaining Life	4	Monthly Member Contribution	\$495.05
Replacement Year	2023	Monthly Interest Contribution	\$28.51
		Total Monthly Contribution	\$523.56

Comments:



This component accounts for Year 4 of the granite replenishment cycle in 2023, and then on a seven (7) year cycle.

Sierra Verde

Component Detail

Directed Cash Flow Calculation Method; Sorted by Category

Grounds: Granite Replenishment (Year 5)

Category	100 Grounds	Quantity	1 total
		Unit Cost	\$71,712.00
		% of Replacement	100.00%
		Current Cost	\$71,712.00
		Future Cost	\$81,532.10
Placed In Service	01/14		
Useful Life	7		
Adjustment	+3	Assigned Reserves at FYB	\$35,856.00
Remaining Life	5	Monthly Member Contribution	\$590.86
Replacement Year	2024	Monthly Interest Contribution	\$33.81
		Total Monthly Contribution	\$624.67

Comments:



This component accounts for Year 5 of the granite replenishment cycle in 2024, and then on a seven (7) year cycle.

Sierra Verde

Component Detail

Directed Cash Flow Calculation Method; Sorted by Category

Grounds: Granite Replenishment (Year 6)

Category	100 Grounds	Quantity	1 total
		Unit Cost	\$71,712.00
		% of Replacement	100.00%
		Current Cost	\$71,712.00
		Future Cost	\$83,651.94
Placed In Service	01/14		
Useful Life	7		
Adjustment	+4	Assigned Reserves at FYB	\$0.00
Remaining Life	6	Monthly Member Contribution	\$924.26
Replacement Year	2025	Monthly Interest Contribution	\$4.96
		Total Monthly Contribution	\$929.22

Comments:



This component accounts for Year 6 of the granite replenishment cycle in 2025, and then on a seven (7) year cycle.

Sierra Verde

Component Detail

Directed Cash Flow Calculation Method; Sorted by Category

Grounds: Irrigation Controllers (Parcel 1)

Category	100 Grounds	Quantity	1 total
		Unit Cost	\$1,000.00
		% of Replacement	100.00%
		Current Cost	\$1,000.00
		Future Cost	\$1,326.24
Placed In Service	01/18		
Useful Life	12		
		Assigned Reserves at FYB	\$0.00
Remaining Life	11	Monthly Member Contribution	\$7.30
Replacement Year	2030	Monthly Interest Contribution	\$0.04
		Total Monthly Contribution	\$7.34

Comments:



This is a Hunter I-Core, 42 station controller.

Sierra Verde

Component Detail

Directed Cash Flow Calculation Method; Sorted by Category

Grounds: Irrigation Controllers (Parcel 2)

Category	100 Grounds	Quantity	1 total
		Unit Cost	\$1,000.00
		% of Replacement	100.00%
		Current Cost	\$1,000.00
		Future Cost	\$1,326.24
Placed In Service	01/18		
Useful Life	12		
		Assigned Reserves at FYB	\$0.00
Remaining Life	11	Monthly Member Contribution	\$7.30
Replacement Year	2030	Monthly Interest Contribution	\$0.04
		Total Monthly Contribution	\$7.34

Comments:



This is a Hunter I-Core, 42 station controller.

Sierra Verde

Component Detail

Directed Cash Flow Calculation Method; Sorted by Category

Grounds: Irrigation Controllers (Parcel 2)

Category	100 Grounds	Quantity	1 total
		Unit Cost	\$600.00
		% of Replacement	100.00%
		Current Cost	\$600.00
		Future Cost	\$816.43
Placed In Service	01/05		
Useful Life	12		
		Assigned Reserves at FYB	\$600.00
Remaining Life	0	Monthly Member Contribution	\$4.04
Replacement Year	2019	Monthly Interest Contribution	\$0.02
		Total Monthly Contribution	\$4.06

Comments:



This is an Irritrol, MC-8 Plus controller.

Sierra Verde

Component Detail

Directed Cash Flow Calculation Method; Sorted by Category

Grounds: Irrigation Controllers (Parcel 3)

Category	100 Grounds	Quantity	1 total
		Unit Cost	\$1,000.00
		% of Replacement	100.00%
		Current Cost	\$1,000.00
		Future Cost	\$1,326.24
Placed In Service	01/18		
Useful Life	12		
		Assigned Reserves at FYB	\$0.00
Remaining Life	11	Monthly Member Contribution	\$7.30
Replacement Year	2030	Monthly Interest Contribution	\$0.04
		Total Monthly Contribution	\$7.34

Comments:



This is a Hunter I-Core, 42 station controller.

Sierra Verde

Component Detail

Directed Cash Flow Calculation Method; Sorted by Category

Grounds: Irrigation Controllers (Parcel 4)

Category	100 Grounds	Quantity	1 total
		Unit Cost	\$2,700.00
		% of Replacement	100.00%
		Current Cost	\$2,700.00
Placed In Service	01/05	Future Cost	\$3,673.94
Useful Life	12		
		Assigned Reserves at FYB	\$2,700.00
Remaining Life	0	Monthly Member Contribution	\$18.20
Replacement Year	2019	Monthly Interest Contribution	\$0.10
		Total Monthly Contribution	\$18.29

Comments:



- 2 - Hunter ICC, 24 station controllers
- 1 - Hunter ICC, 40 station controller

Sierra Verde

Component Detail

Directed Cash Flow Calculation Method; Sorted by Category

Grounds: Irrigation Controllers (Parcel 4)

Category	100 Grounds	Quantity	1 total
		Unit Cost	\$1,700.00
		% of Replacement	100.00%
		Current Cost	\$1,700.00
		Future Cost	\$2,254.60
Placed In Service	01/18		
Useful Life	12		
		Assigned Reserves at FYB	\$0.00
Remaining Life	11	Monthly Member Contribution	\$12.41
Replacement Year	2030	Monthly Interest Contribution	\$0.07
		Total Monthly Contribution	\$12.47

Comments:



2 - Hunter I-Core, 24 station controllers

Sierra Verde

Component Detail

Directed Cash Flow Calculation Method; Sorted by Category

Grounds: Irrigation Controllers (Parcel 9)

Category	100 Grounds	Quantity	1 total
		Unit Cost	\$1,000.00
		% of Replacement	100.00%
		Current Cost	\$1,000.00
		Future Cost	\$1,326.24
Placed In Service	01/18		
Useful Life	12		
		Assigned Reserves at FYB	\$0.00
Remaining Life	11	Monthly Member Contribution	\$7.30
Replacement Year	2030	Monthly Interest Contribution	\$0.04
		Total Monthly Contribution	\$7.34

Comments:



This is a Hunter I-Core, 42 station controller.

Sierra Verde

Component Detail

Directed Cash Flow Calculation Method; Sorted by Category

Grounds: Irrigation Pump Station (Equipment)

Category	100 Grounds	Quantity	1 total
		Unit Cost	\$30,000.00
		% of Replacement	100.00%
		Current Cost	\$30,000.00
Placed In Service	01/05	Future Cost	\$34,994.95
Useful Life	20		
		Assigned Reserves at FYB	\$0.00
Remaining Life	6	Monthly Member Contribution	\$386.66
Replacement Year	2025	Monthly Interest Contribution	\$2.07
		Total Monthly Contribution	\$388.73

Comments:



The irrigation booster pump station consists of a VFD, control panel & 2-10HP pumps & motors. The VFD is accounted for separately. The control panel & pumps/motors appear to be original equipment. This component will accumulate funds on a 20 year cycle for the replacement of the control panel & pumps/motors on an "as needed" basis. Once specific pieces of equipment are replaced we can begin accounting for them individually.

Sierra Verde

Component Detail

Directed Cash Flow Calculation Method; Sorted by Category

Grounds: Irrigation Pump Station (VFD)

Category	100 Grounds	Quantity	1 VFD
		Unit Cost	\$3,700.000
		% of Replacement	100.00%
		Current Cost	\$3,700.00
Placed In Service	04/18	Future Cost	\$4,100.07
Useful Life	5		
		Assigned Reserves at FYB	\$584.21
Remaining Life	4	Monthly Member Contribution	\$59.99
Replacement Year	2023	Monthly Interest Contribution	\$0.82
		Total Monthly Contribution	\$60.82

Comments:



The VFD for the irrigation booster pump station was replaced in October 2013 at a cost of \$3,209.01, and again in April 2018 at a cost of \$3,580.07. This component budgets to replace the VFD on a five (5) year cycle.

Sierra Verde

Component Detail

Directed Cash Flow Calculation Method; Sorted by Category

Grounds: Irrigation System (Unfunded)

Category	100 Grounds	Quantity	1 comment
		Unit Cost	\$0.00
		% of Replacement	0.00%
		Current Cost	\$0.00
Placed In Service	01/05	Future Cost	\$0.00
Useful Life	n.a.		
		Assigned Reserves at FYB	\$0.00
Remaining Life	n.a.	Monthly Member Contribution	\$0.00
Replacement Year	n.a.	Monthly Interest Contribution	\$0.00
		Total Monthly Contribution	\$0.00

Comments:



Irrigation systems are one of the most difficult items to budget for without specific information provided by an expert who is familiar with the system inventory and system condition. We have been advised by irrigation system experts that most system components (piping, sprinkler heads, valves, etc) have a useful life of 20+ years. However, budgeting for the replacement of an irrigation system requires evaluation of the present condition (to identify remaining useful life) and replacement cost - both of which call for expert evaluation, but fall outside the scope of a reserve study.

Therefore, we recommend that the Association board and/or management company have the system evaluated to determine the appropriate scope of work, projected replacement cost and remaining life, all of which are necessary so that budgeting can be included in a revision or future update of this analysis.

Sierra Verde

Component Detail

Directed Cash Flow Calculation Method; Sorted by Category

Grounds: Mailboxes, Pedestal Sets (Parcel 1)

Category	100 Grounds	Quantity	1 total
		Unit Cost	\$13,400.00
		% of Replacement	100.00%
		Current Cost	\$13,400.00
Placed In Service	01/05	Future Cost	\$15,631.08
Useful Life	20		
		Assigned Reserves at FYB	\$9,380.00
Remaining Life	6	Monthly Member Contribution	\$62.40
Replacement Year	2025	Monthly Interest Contribution	\$8.35
		Total Monthly Contribution	\$70.75

Comments:



1 8 box set w/2 parcel lockers	@	\$1,400.00	=	\$1,400.00
8 16 box sets w/2 parcel lockers	@	\$1,500.00	=	\$12,000.00
		TOTAL	=	\$13,400.00

Sierra Verde

Component Detail

Directed Cash Flow Calculation Method; Sorted by Category

Grounds: Mailboxes, Pedestal Sets (Parcel 2)

Category	100 Grounds	Quantity	1 total
		Unit Cost	\$11,775.00
		% of Replacement	100.00%
		Current Cost	\$11,775.00
		Future Cost	\$13,735.52
Placed In Service	01/05		
Useful Life	20		
		Assigned Reserves at FYB	\$8,242.50
Remaining Life	6	Monthly Member Contribution	\$54.83
Replacement Year	2025	Monthly Interest Contribution	\$7.34
		Total Monthly Contribution	\$62.17

Comments:



Parcel 2 mailboxes installed in 2005.

3	12 box sets w/1 parcel locker	@	\$1,450.00	=	\$4,350.00
3	13 box sets w/1 parcel locker	@	\$1,475.00	=	\$4,425.00
2	16 box sets w/ 2 parcel lockers	@	\$1,500.00	=	\$3,000.00
			TOTAL	=	\$11,775.00

Sierra Verde

Component Detail

Directed Cash Flow Calculation Method; Sorted by Category

Grounds: Mailboxes, Pedestal Sets (Parcel 2)

Category	100 Grounds	Quantity	1 total
		Unit Cost	\$1,450.00
		% of Replacement	100.00%
		Current Cost	\$1,450.00
		Future Cost	\$1,826.81
Placed In Service	07/08		
Useful Life	20		
		Assigned Reserves at FYB	\$0.00
Remaining Life	9	Monthly Member Contribution	\$12.74
Replacement Year	2028	Monthly Interest Contribution	\$0.07
		Total Monthly Contribution	\$12.81

Comments:



Parcel 2 mailboxes installed in 2008.

1 12 box set w/1 parcel locker	@	\$1,450.00	=	\$1,450.00
		TOTAL	=	\$1,450.00

Sierra Verde

Component Detail

Directed Cash Flow Calculation Method; Sorted by Category

Grounds: Mailboxes, Pedestal Sets (Parcel 3)

Category	100 Grounds	Quantity	1 total
		Unit Cost	\$19,100.00
		% of Replacement	100.00%
		Current Cost	\$19,100.00
		Future Cost	\$22,280.12
Placed In Service	01/05		
Useful Life	20		
		Assigned Reserves at FYB	\$0.00
Remaining Life	6	Monthly Member Contribution	\$246.17
Replacement Year	2025	Monthly Interest Contribution	\$1.32
		Total Monthly Contribution	\$247.49

Comments:



8	12 box sets w/1 parcel lockers	@	\$1,450.00	=	\$11,600.00
5	16 box sets w/2 parcel lockers	@	\$1,500.00	=	\$7,500.00
			TOTAL	=	\$19,100.00

Sierra Verde

Component Detail

Directed Cash Flow Calculation Method; Sorted by Category

Grounds: Mailboxes, Pedestal Sets (Parcel 4)

Category	100 Grounds	Quantity	1 total
		Unit Cost	\$16,150.00
		% of Replacement	100.00%
		Current Cost	\$16,150.00
Placed In Service	01/05	Future Cost	\$18,838.95
Useful Life	20		
		Assigned Reserves at FYB	\$5,548.90
Remaining Life	6	Monthly Member Contribution	\$142.89
Replacement Year	2025	Monthly Interest Contribution	\$5.51
		Total Monthly Contribution	\$148.40

Comments:



1 8 box set w/2 parcel lockers	@	\$1,400.00	=	\$1,400.00
5 12 box sets w/1 parcel locker	@	\$1,450.00	=	\$7,250.00
5 16 box sets w/ 2 parcel lockers	@	\$1,500.00	=	\$7,500.00
		TOTAL	=	\$16,150.00

Sierra Verde

Component Detail

Directed Cash Flow Calculation Method; Sorted by Category

Grounds: Mailboxes, Pedestal Sets (Parcel 9)

Category	100 Grounds	Quantity	1 total
		Unit Cost	\$13,300.00
		% of Replacement	100.00%
		Current Cost	\$13,300.00
Placed In Service	01/05	Future Cost	\$15,514.43
Useful Life	20		
		Assigned Reserves at FYB	\$9,310.00
Remaining Life	6	Monthly Member Contribution	\$61.93
Replacement Year	2025	Monthly Interest Contribution	\$8.29
		Total Monthly Contribution	\$70.22

Comments:



4	12 box sets w/1 parcel locker	@	\$1,450.00	=	\$5,800.00
5	16 box sets w/ 2 parcel lockers	@	\$1,500.00	=	\$7,500.00
			TOTAL	=	\$13,300.00

Sierra Verde

Component Detail

Directed Cash Flow Calculation Method; Sorted by Category

Grounds: Monument Lights (P4), Batteries

Category	100 Grounds	Quantity	1 total
		Unit Cost	\$1,325.00
		% of Replacement	100.00%
		Current Cost	\$1,325.00
Placed In Service	10/16	Future Cost	\$1,431.06
Useful Life	3		
		Assigned Reserves at FYB	\$1,325.00
Remaining Life	0	Monthly Member Contribution	\$33.39
Replacement Year	2019	Monthly Interest Contribution	\$0.18
		Total Monthly Contribution	\$33.57

Comments:



Two new batteries were installed for the solar lighting systems at the Parcel 4 monuments in October 2016 by Stillwater Landscape Management at a cost of \$1,276.

Sierra Verde

Component Detail

Directed Cash Flow Calculation Method; Sorted by Category

Grounds: Monument Lights (P4), Controllers

Category	100 Grounds	Quantity	2 controllers
		Unit Cost	\$150.000
		% of Replacement	100.00%
		Current Cost	\$300.00
		Future Cost	\$397.87
Placed In Service	08/15		
Useful Life	15		
		Assigned Reserves at FYB	\$0.00
Remaining Life	11	Monthly Member Contribution	\$2.19
Replacement Year	2030	Monthly Interest Contribution	\$0.01
		Total Monthly Contribution	\$2.20

Comments:



This component budgets to replace the controllers for the solar lighting systems (2) installed by Stillwater Landscape Management in August 2015.

Sierra Verde

Component Detail

Directed Cash Flow Calculation Method; Sorted by Category

Grounds: Monument Lights (P4), Fixtures

Category	100 Grounds	Quantity	4 fixtures
		Unit Cost	\$205.000
		% of Replacement	100.00%
		Current Cost	\$820.00
		Future Cost	\$1,087.51
Placed In Service	08/15		
Useful Life	15		
		Assigned Reserves at FYB	\$0.00
Remaining Life	11	Monthly Member Contribution	\$5.98
Replacement Year	2030	Monthly Interest Contribution	\$0.03
		Total Monthly Contribution	\$6.01

Comments:



This component budgets to replace the 36-LED light fixtures (4) for the solar lighting systems (2) installed by Stillwater Landscape Management in August 2015.

Sierra Verde

Component Detail

Directed Cash Flow Calculation Method; Sorted by Category

Grounds: Monument Signs, Letters (Unfunded)

Category	100 Grounds	Quantity	1 comment
		Unit Cost	\$0.00
		% of Replacement	0.00%
		Current Cost	\$0.00
Placed In Service	01/05	Future Cost	\$0.00
Useful Life	n.a.		
		Assigned Reserves at FYB	\$0.00
Remaining Life	n.a.	Monthly Member Contribution	\$0.00
Replacement Year	n.a.	Monthly Interest Contribution	\$0.00
		Total Monthly Contribution	\$0.00

Comments:



We are not budgeting to replace the steel letters making up the monument signs because they should last indefinitely under normal circumstances. Any necessary repairs should be handled on an "as needed" basis using operating funds. Should the client wish to budget for the replacement of the steel letters for aesthetic/remodeling purposes, we will do so at their request.

There are two monument signs that indicate "SIERRA VERDE". Their locations are:

- Waddell Road & 140th Drive
- Litchfield Road & Acoma Drive

There are two monument signs that indicate "THE COTTAGES AT SIERRA VERDE". Their locations are:

- both sides of the entrance area into Parcel 4 (The Cottages)

Sierra Verde

Component Detail

Directed Cash Flow Calculation Method; Sorted by Category

Grounds: Park Equipment, Benches (Parcel 9)

Category	100 Grounds	Quantity	2 benches
		Unit Cost	\$1,000.00
		% of Replacement	100.00%
		Current Cost	\$2,000.00
Placed In Service	01/05	Future Cost	\$2,333.00
Useful Life	20		
		Assigned Reserves at FYB	\$1,400.00
Remaining Life	6	Monthly Member Contribution	\$9.31
Replacement Year	2025	Monthly Interest Contribution	\$1.25
		Total Monthly Contribution	\$10.56

Comments:



These are 6' benches in the south greenbelt area.

Sierra Verde

Detail Report Index

	Page
Fencing - Steel Split Rail, Unfunded	17
Fencing - Wrought Iron (Replace)	18
Grounds: Concrete Components (Unfunded)	55
Grounds: Drywells, Maintenance (Unfunded)	56
Grounds: Granite Replenishment (Year 1)	57
Grounds: Granite Replenishment (Year 2)	58
Grounds: Granite Replenishment (Year 3)	59
Grounds: Granite Replenishment (Year 4)	60
Grounds: Granite Replenishment (Year 5)	61
Grounds: Granite Replenishment (Year 6)	62
Grounds: Irrigation Controllers (Parcel 1)	63
Grounds: Irrigation Controllers (Parcel 2)	64
Grounds: Irrigation Controllers (Parcel 3)	66
Grounds: Irrigation Controllers (Parcel 4)	67
Grounds: Irrigation Controllers (Parcel 9)	69
Grounds: Irrigation Pump Station (Equipment)	70
Grounds: Irrigation Pump Station (VFD)	71
Grounds: Irrigation System (Unfunded)	72
Grounds: Mailboxes, Pedestal Sets (Parcel 1)	73
Grounds: Mailboxes, Pedestal Sets (Parcel 2)	74
Grounds: Mailboxes, Pedestal Sets (Parcel 3)	76
Grounds: Mailboxes, Pedestal Sets (Parcel 4)	77
Grounds: Mailboxes, Pedestal Sets (Parcel 9)	78
Grounds: Monument Lights (P4), Batteries	79
Grounds: Monument Lights (P4), Controllers	80
Grounds: Monument Lights (P4), Fixtures	81
Grounds: Monument Signs, Letters (Unfunded)	82
Grounds: Park Equipment, Benches (Parcel 9)	83
Paint - Pergola Structures (Parcel 4, PG #4 & #5)	15
Paint - Walls, Fencing & Railings	16
Playground #1 - BB Backboards & Rims	22
Playground #1 - Light Fixtures (Box Style)	23
Playground #1 - Park Equipment	24
Playground #1 - Playstructure	25
Playground #1 - Ramada Roof (Replace)	26
Playground #1 - Sand Replenish & Rototill	27
Playground #1 - Tot Turf	28
Playground #2 - Light Fixtures (Box Style)	29
Playground #2 - Park Equipment	30
Playground #2 - Playstructure	31
Playground #2 - Ramada Roof (Replace)	32
Playground #2 - Sand Replenish & Rototill	33
Playground #2 - Tot Turf	34
Playground #3 - Park Equipment	35

Sierra Verde

Detail Report Index

	Page
Playground #3 - Playstructure	36
Playground #3 - Ramada Roof (Replace)	37
Playground #3 - Sand Replenish & Rototill	38
Playground #3 - SolarKing Lights, Battery	39
Playground #3 - SolarKing Lights, Controller	40
Playground #3 - SolarKing Lights, Light Bricks	41
Playground #3 - Tot Turf	42
Playground #4 - Park Equipment	43
Playground #4 - Playstructure	44
Playground #4 - SolarKing Lights, Battery	45
Playground #4 - SolarKing Lights, Controller	46
Playground #4 - SolarKing Lights, Light Bricks	47
Playground #4 - Wood Replenish & Rototill	48
Playground #5 - Park Equipment	49
Playground #5 - Playstructure	50
Playground #5 - SolarKing Lights, Battery	51
Playground #5 - SolarKing Lights, Controller	52
Playground #5 - SolarKing Lights, Light Bricks	53
Playground #5 - Wood Replenish & Rototill	54
Stand-Alone Ramada - Park Equipment	20
Stand-Alone Ramada - Ramada Roof (Replace)	21
Walls - Block, Repairs	19

Number of components included in this reserve analysis is 66.