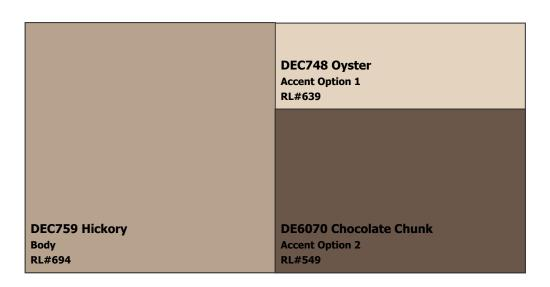


SUBDIVISION: Suggested Color Pallette

LOCATION: Tucson, AZ, 85750

Scheme 1



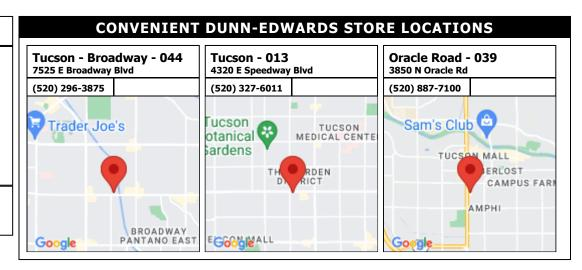
NOTES TO HOMEOWNERS:

COLOR DISCLAIMER: These color chips are produced as accurately as possible; however, actual paint colors may vary from these samples and from batch to batch. Paint colors are affected by many factors, including lighting, age, type of finish, type of surface, and adjacent colors. Some colors may require more than one coat for complete coverage. If final color appearance and color matches are critical, paint should be sampled on the actual surface before full application. Application of the paint constitutes acceptance of the color. Dunn-Edwards assumes no responsibility for color after application.

Discount*

Provide this account number and save up to 37% off LIST PRICE on **Dunn-Edwards** manufactured paint products.

6065192



COLOR USE ADVISORY: The color schemes presented are based on original color specifications approved by your community. Your community's color standards may have changed. Before undertaking your painting project, it is recommended that you seek approval of your color selections from the appropriate governing body for your community.

(888) DE PAINT® dunnedwards.com





SUBDIVISION: Suggested Color Pallette

LOCATION: Tucson, AZ, 85750

Scheme 2

DE6208 Tuscan Mosaic Accent Option 1 RL#569 DEC767 Riverbed DE6209 Rock 'n' Oak **Body Accent Option 2 RL#635 RL#569**

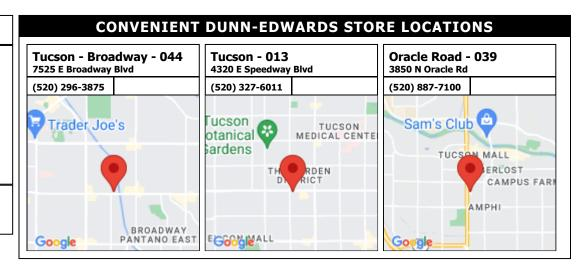
NOTES TO HOMEOWNERS:

COLOR DISCLAIMER: These color chips are produced as accurately as possible; however, actual paint colors may vary from these samples and from batch to batch. Paint colors are affected by many factors, including lighting, age, type of finish, type of surface, and adjacent colors. Some colors may require more than one coat for complete coverage. If final color appearance and color matches are critical, paint should be sampled on the actual surface before full application. Application of the paint constitutes acceptance of the color. Dunn-Edwards assumes no responsibility for color after application.

Discount*

Provide this account number and save up to 37% off LIST PRICE on **Dunn-Edwards** manufactured paint products.

6065192



COLOR USE ADVISORY: The color schemes presented are based on original color specifications approved by your community. Your community's color standards may have changed. Before undertaking your painting project, it is recommended that you seek approval of your color selections from the appropriate governing body for your community.

(888) DE PAINT® dunnedwards.com

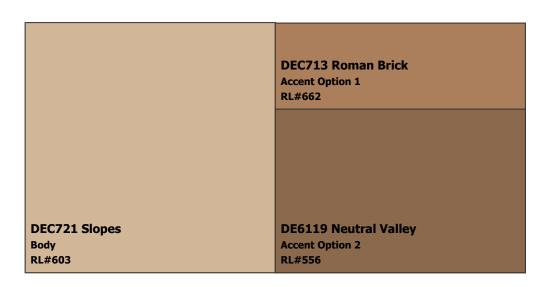




SUBDIVISION: Suggested Color Pallette

LOCATION: Tucson, AZ, 85750

Scheme 3



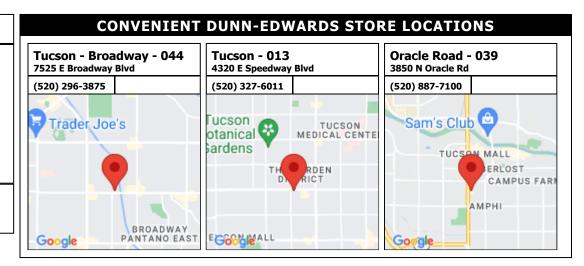
NOTES TO HOMEOWNERS:

COLOR DISCLAIMER: These color chips are produced as accurately as possible; however, actual paint colors may vary from these samples and from batch to batch. Paint colors are affected by many factors, including lighting, age, type of finish, type of surface, and adjacent colors. Some colors may require more than one coat for complete coverage. If final color appearance and color matches are critical, paint should be sampled on the actual surface before full application. Application of the paint constitutes acceptance of the color. Dunn-Edwards assumes no responsibility for color after application.

Discount*

Provide this account number and save up to 37% off LIST PRICE on **Dunn-Edwards** manufactured paint products.

6065192



COLOR USE ADVISORY: The color schemes presented are based on original color specifications approved by your community. Your community's color standards may have changed. Before undertaking your painting project, it is recommended that you seek approval of your color selections from the appropriate governing body for your community.

(888) DE PAINT® dunnedwards.com





SUBDIVISION: Suggested Color Pallette

LOCATION: Tucson, AZ, 85750

Scheme 4



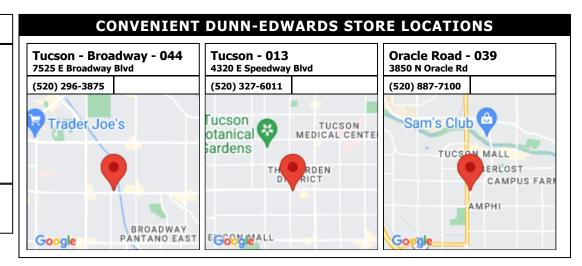
NOTES TO HOMEOWNERS:

COLOR DISCLAIMER: These color chips are produced as accurately as possible; however, actual paint colors may vary from these samples and from batch to batch. Paint colors are affected by many factors, including lighting, age, type of finish, type of surface, and adjacent colors. Some colors may require more than one coat for complete coverage. If final color appearance and color matches are critical, paint should be sampled on the actual surface before full application. Application of the paint constitutes acceptance of the color. Dunn-Edwards assumes no responsibility for color after application.

Discount*

Provide this account number and save up to 37% off LIST PRICE on **Dunn-Edwards** manufactured paint products.

6065192



COLOR USE ADVISORY: The color schemes presented are based on original color specifications approved by your community. Your community's color standards may have changed. Before undertaking your painting project, it is recommended that you seek approval of your color selections from the appropriate governing body for your community.

(888) DE PAINT® dunnedwards.com





SUBDIVISION: Suggested Color Pallette

LOCATION: Tucson, AZ, 85750

Scheme 5




NOTES TO HOMEOWNERS:

COLOR DISCLAIMER: These color chips are produced as accurately as possible; however, actual paint colors may vary from these samples and from batch to batch. Paint colors are affected by many factors, including lighting, age, type of finish, type of surface, and adjacent colors. Some colors may require more than one coat for complete coverage. If final color appearance and color matches are critical, paint should be sampled on the actual surface before full application. Application of the paint constitutes acceptance of the color. Dunn-Edwards assumes no responsibility for color after application.

Discount*

Provide this account number and save up to 37% off LIST PRICE on **Dunn-Edwards** manufactured paint products.

6065192



COLOR USE ADVISORY: The color schemes presented are based on original color specifications approved by your community. Your community's color standards may have changed. Before undertaking your painting project, it is recommended that you seek approval of your color selections from the appropriate governing body for your community.

(888) DE PAINT® dunnedwards.com





SUBDIVISION: Suggested Color Pallette

LOCATION: Tucson, AZ, 85750

Scheme 6

DE6224 Treasure Chest Accent Option 1 **RL#571 DE6214 Pigeon Gray DE6215 Wooden Peg Body Accent Option 2 RL#570 RL#570**


NOTES TO HOMEOWNERS:

COLOR DISCLAIMER: These color chips are produced as accurately as possible; however, actual paint colors may vary from these samples and from batch to batch. Paint colors are affected by many factors, including lighting, age, type of finish, type of surface, and adjacent colors. Some colors may require more than one coat for complete coverage. If final color appearance and color matches are critical, paint should be sampled on the actual surface before full application. Application of the paint constitutes acceptance of the color. Dunn-Edwards assumes no responsibility for color after application.

Discount*

Provide this account number and save up to 37% off LIST PRICE on **Dunn-Edwards** manufactured paint products.

6065192



COLOR USE ADVISORY: The color schemes presented are based on original color specifications approved by your community. Your community's color standards may have changed. Before undertaking your painting project, it is recommended that you seek approval of your color selections from the appropriate governing body for your community.

(888) DE PAINT® dunnedwards.com





SUBDIVISION: Suggested Color Pallette

LOCATION: Tucson, AZ, 85750

Scheme 7




NOTES TO HOMEOWNERS:

COLOR DISCLAIMER: These color chips are produced as accurately as possible; however, actual paint colors may vary from these samples and from batch to batch. Paint colors are affected by many factors, including lighting, age, type of finish, type of surface, and adjacent colors. Some colors may require more than one coat for complete coverage. If final color appearance and color matches are critical, paint should be sampled on the actual surface before full application. Application of the paint constitutes acceptance of the color. Dunn-Edwards assumes no responsibility for color after application.

Discount*

Provide this account number and save up to 37% off LIST PRICE on **Dunn-Edwards** manufactured paint products.

6065192



COLOR USE ADVISORY: The color schemes presented are based on original color specifications approved by your community. Your community's color standards may have changed. Before undertaking your painting project, it is recommended that you seek approval of your color selections from the appropriate governing body for your community.

(888) DE PAINT® dunnedwards.com





SUBDIVISION: Suggested Color Pallette

LOCATION: Tucson, AZ, 85750

Scheme 8

DE6208 Tuscan Mosaic Accent Option 1 RL#569 DE6172 Bungalow Taupe DE6132 Big Stone Beach Body **Accent Option 2 RL#564 RL#558**


NOTES TO HOMEOWNERS:

COLOR DISCLAIMER: These color chips are produced as accurately as possible; however, actual paint colors may vary from these samples and from batch to batch. Paint colors are affected by many factors, including lighting, age, type of finish, type of surface, and adjacent colors. Some colors may require more than one coat for complete coverage. If final color appearance and color matches are critical, paint should be sampled on the actual surface before full application. Application of the paint constitutes acceptance of the color. Dunn-Edwards assumes no responsibility for color after application.

Discount*

Provide this account number and save up to 37% off LIST PRICE on **Dunn-Edwards** manufactured paint products.

6065192



COLOR USE ADVISORY: The color schemes presented are based on original color specifications approved by your community. Your community's color standards may have changed. Before undertaking your painting project, it is recommended that you seek approval of your color selections from the appropriate governing body for your community.

(888) DE PAINT® dunnedwards.com





SUBDIVISION: Suggested Color Pallette

LOCATION: Tucson, AZ, 85750

Scheme 9

DE6198 Cream Wave Accent Option 1 RL#512 **DE6206 Desert Suede DE6207 Egyptian Sand Body Accent Option 2 RL#569** RL#513


NOTES TO HOMEOWNERS:

COLOR DISCLAIMER: These color chips are produced as accurately as possible; however, actual paint colors may vary from these samples and from batch to batch. Paint colors are affected by many factors, including lighting, age, type of finish, type of surface, and adjacent colors. Some colors may require more than one coat for complete coverage. If final color appearance and color matches are critical, paint should be sampled on the actual surface before full application. Application of the paint constitutes acceptance of the color. Dunn-Edwards assumes no responsibility for color after application.

Discount*

Provide this account number and save up to 37% off LIST PRICE on **Dunn-Edwards** manufactured paint products.

6065192



COLOR USE ADVISORY: The color schemes presented are based on original color specifications approved by your community. Your community's color standards may have changed. Before undertaking your painting project, it is recommended that you seek approval of your color selections from the appropriate governing body for your community.

(888) DE PAINT® dunnedwards.com





SUBDIVISION: Suggested Color Pallette

LOCATION: Tucson, AZ, 85750

Scheme 10

DE6146 Lonely Road Accent Option 1 RL#560 DE6143 Almond Latte DEA159 Rich Mocha Body **Accent Option 2 RL#504 RL#448**


NOTES TO HOMEOWNERS:

COLOR DISCLAIMER: These color chips are produced as accurately as possible; however, actual paint colors may vary from these samples and from batch to batch. Paint colors are affected by many factors, including lighting, age, type of finish, type of surface, and adjacent colors. Some colors may require more than one coat for complete coverage. If final color appearance and color matches are critical, paint should be sampled on the actual surface before full application. Application of the paint constitutes acceptance of the color. Dunn-Edwards assumes no responsibility for color after application.

Discount*

Provide this account number and save up to 37% off LIST PRICE on **Dunn-Edwards** manufactured paint products.

6065192



COLOR USE ADVISORY: The color schemes presented are based on original color specifications approved by your community. Your community's color standards may have changed. Before undertaking your painting project, it is recommended that you seek approval of your color selections from the appropriate governing body for your community.

(888) DE PAINT® dunnedwards.com

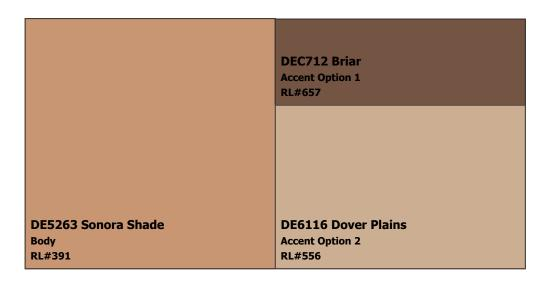




SUBDIVISION: Suggested Color Pallette

LOCATION: Tucson, AZ, 85750

Scheme 11




NOTES TO HOMEOWNERS:

COLOR DISCLAIMER: These color chips are produced as accurately as possible; however, actual paint colors may vary from these samples and from batch to batch. Paint colors are affected by many factors, including lighting, age, type of finish, type of surface, and adjacent colors. Some colors may require more than one coat for complete coverage. If final color appearance and color matches are critical, paint should be sampled on the actual surface before full application. Application of the paint constitutes acceptance of the color. Dunn-Edwards assumes no responsibility for color after application.

Discount*

Provide this account number and save up to 37% off LIST PRICE on **Dunn-Edwards** manufactured paint products.

6065192



COLOR USE ADVISORY: The color schemes presented are based on original color specifications approved by your community. Your community's color standards may have changed. Before undertaking your painting project, it is recommended that you seek approval of your color selections from the appropriate governing body for your community.

(888) DE PAINT® dunnedwards.com





SUBDIVISION: Suggested Color Pallette

LOCATION: Tucson, AZ, 85750

Scheme 12




NOTES TO HOMEOWNERS:

COLOR DISCLAIMER: These color chips are produced as accurately as possible; however, actual paint colors may vary from these samples and from batch to batch. Paint colors are affected by many factors, including lighting, age, type of finish, type of surface, and adjacent colors. Some colors may require more than one coat for complete coverage. If final color appearance and color matches are critical, paint should be sampled on the actual surface before full application. Application of the paint constitutes acceptance of the color. Dunn-Edwards assumes no responsibility for color after application.

Discount*

Provide this account number and save up to 37% off LIST PRICE on **Dunn-Edwards** manufactured paint products.

6065192



COLOR USE ADVISORY: The color schemes presented are based on original color specifications approved by your community. Your community's color standards may have changed. Before undertaking your painting project, it is recommended that you seek approval of your color selections from the appropriate governing body for your community.

(888) DE PAINT® dunnedwards.com

